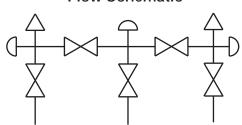
Hard Seat & Soft Seat/Tip







Flow Schematic



5030/5130 SERIES


- Designed for use with differential pressure transmitters incorporating two isolation valves, two equalizing valves and a vent valve required in natural gas applications
- Flare Pattern™ valve configuration provides maximum clearance for fingers during operation
- Soft tip valves feature a patented Delrin® non-rotating soft tip stem, and a back-up metal-to-metal seal (U.S. Patent 6,820,857)
- Available in block, single flange, or double flange connection for remote or direct installation
- 100% helium leak tested to 1 x 10⁻⁴ ml/s for guaranteed performance and reliability
- 5030 Series hard seat valves have 10,000 psi pressure rating @ 200 °F
- 5130 Series soft seat/tip valves have 6,000 psi pressure rating @ 200 °F
- 5130 Series valves also feature a replaceable Delrin® seat, and straight through porting for bidirectional, high capacity flow and easy roddable cleaning on the block valves
- Blow-out proof stem provides a secondary stem seal in the full open position
- FKM o-ring seal and PTFE back-up ring below the stem threads to protect from corrosion and galling; PTFE or Grafoil® packing optional
- · All stems are 316 stainless steel
- · All stem threads are rolled for strength and ease of operation
- One-piece bonnet with a metal-to-metal seal to the valve body below the bonnet threads
- Slotted spring pin to prevent accidental loosening
- Vinyl dust caps for bonnets and stems (non-packing)
- Patented body-to-bonnet, metal-to-metal seal is designed to significantly increase the pressure range of the valve (U.S. Patent 7,758,014)

SPECIFICATIONS					
Materials	Zinc-nickel plated carbon steel, electropolished 316 stainless steel				
Connection	Flange-flange, 1/2" NPT-flange, 1/2" NPT-1/2" NPT				
Pressure ratings	Hard seat: 10,000 psi @ 200° F Soft seat/tip: 6,000 psi @ 200° F				
Orifice size	0.187"				
Flow coefficient	Hard seat: C_V 0.44 Soft seat/tip: C_V 0.76				
Stem seal & type	All 316 stainless steel stems with FKM o-ring and PTFE back-up ring below the threads.				
Additional features	Two static (test) ports, color coded vinyl bonnet and stem dust cap, patented soft seat/tip stem design on equalizing and vent valves				
Options	Panel mountings, o-ring materials, handles, packings, regulating stem and stem tips				
Weight	Approximately 4.2 lb. without flange Approximately 6.0 lb. with flange				

^{*} If a packing option is chosen, maximum pressure rating is 6,000 psi. Refer to the "Pressure vs. Temperature: Packing Style with Compatible Fluid" chart at the back of this catalog.

ORDERING INFORMATION						
SERIES	5	5-valve				
SEATS	0	Hard seat	1	Soft seat/tip		
PROCESS TYPE	3	Natural gas flow				
CONNECTION	0	1/2" NPT or flange				
VALVE TYPES	MFC	Flange-Female, Steel	MFS	Flange-Female, Stainless Steel	MMC	Flange-Flange, Steel
	FFC	Female-Female, Steel	FFS	Female-Female, Stainless Steel	MMS	Flange-Flange, Stainless Steel

Please consult your local NOSHOK Distributor or NOSHOK, Inc. for availability and delivery information.



To meet all of your specific application requirements, the following additional options are available for these manifold valves. To order all or any of these options, simply add them to the part number as shown in the diagram below.

- NOTE 1: The example shown includes ALL possible additional options. Please include ONLY the options required for your application when building your part number. (EXAMPLE: 5130-MFC-P1)
- NOTE 2: When a packing option is selected, an o-ring option is NOT available.
- NOTE 3: The standard o-ring in all the NOSHOK manifold valves is FKM and T1 hard non-rotating (316SS standard) stem tip is the only option available for the Isolation valves on the 5130 Series. All other stem tip options are available for the equalize and vent valves.

ORDERING INFORMATION - ADDITIONAL OPTIONS								
BODY CONFIGURATION	FP	Flare Pattern™						
SOFT SEATS	PK1	PEEK	KF1	PCTFE				
PACKINGS [†]	P1	PTFE	P2	Grafoil®**				
STEM TIPS	T1	Non-rotating (316 stainless)	T4	PEEK***	T7	Ball (ceramic)**	T10	Regulating Delrin®***
	T2	Delrin® (Acetal)***	T5	Ball (440C stainless)**	T8	Ball (Monel)**	T11	Regulating PCTFE***
	T3	PCTFE***	T6	Ball (carbide)**	T9	Regulating hard**	T12	Regulating PEEK***
O-RINGS*	EM1	EPDM	KZ1	FFKM (Kalrez* 3018 or equivalent)			NB1	NBR
HANDLES	HL1	1-13/16" Mini "T"	HL3	1" Round knurled	HL4	1-3/8" Phenolic	HL5	1-3/4" Phenolic

Please consult your local NOSHOK Distributor or NOSHOK, Inc. for availability and delivery information.

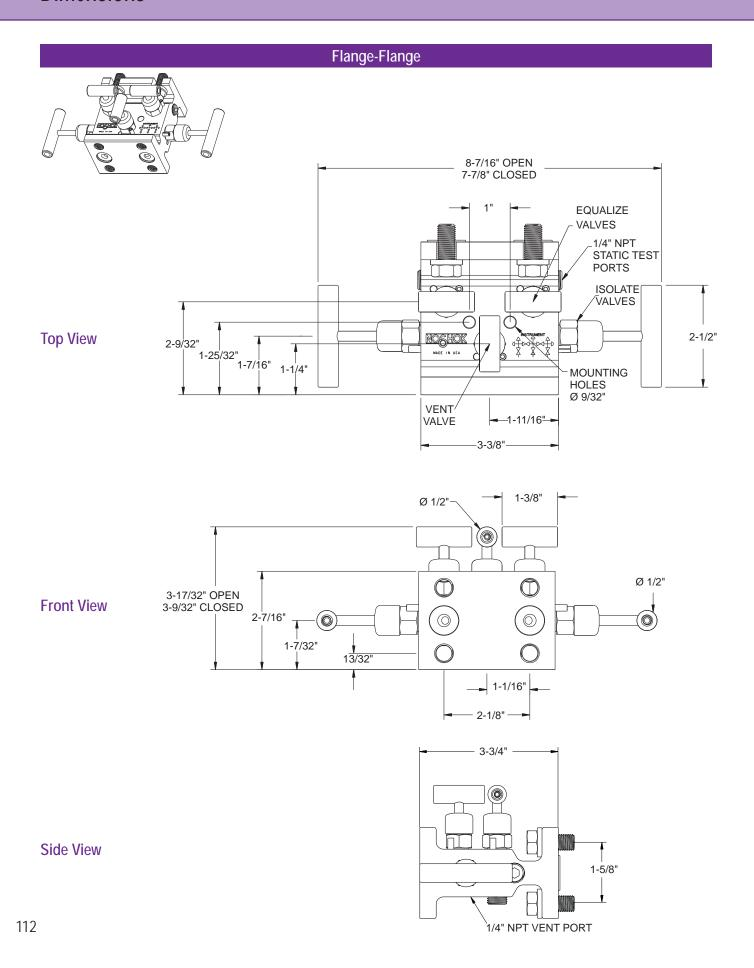
- * Other o-ring materials available on request.
- ** For 5030 only.
- *** For 5130 only.

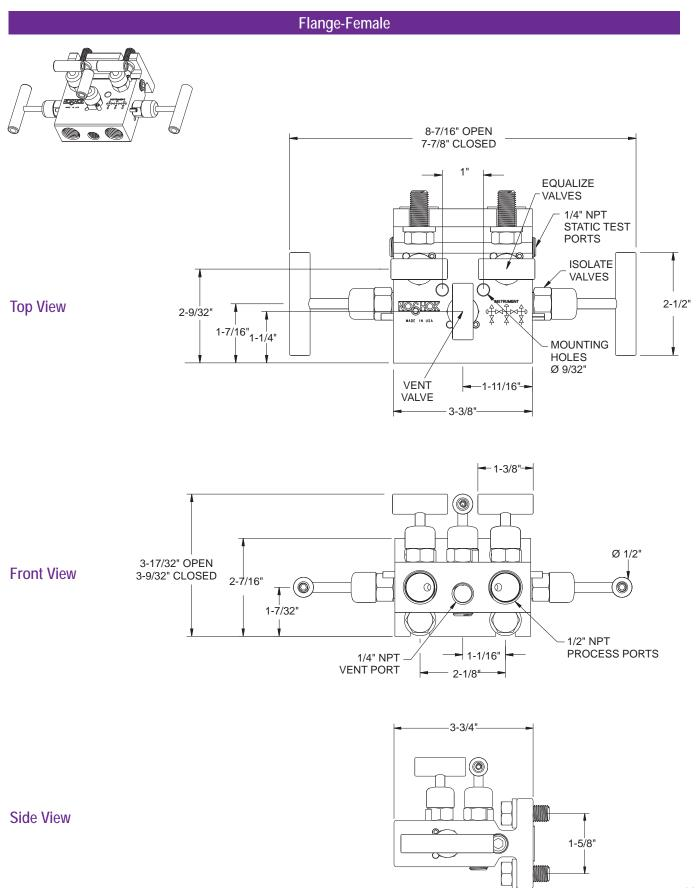
† If a packing option is chosen, maximum pressure rating is 6,000 psi. Refer to the "Pressure vs. Temperature: Packing Style with Compatible Fluid" chart at the back of this catalog.

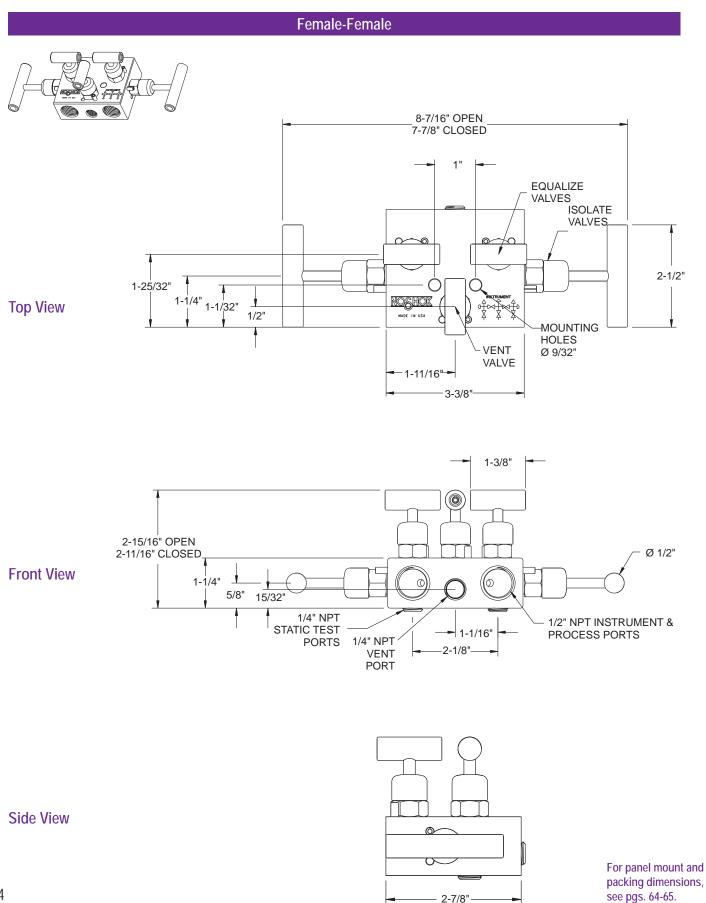
Please note that the standard o-ring in all the NOSHOK valves is FKM and the standard handles are isolation "T" handles (HL2) and equalizing & vent 1-3/8" mini "T" handles (HL7).

The handle material will always match the material of the valve, unless otherwise specified. For example, handles on the 5130-MFC will be steel. When only the standard configuration is needed, no additional designations are necessary. Please consult the factory for special application requests.

EXAMPLE with Additional Options		5 1 3 0 - MFC - FP - PK1 - P1 - T1
Series	5-valve	
Seat	Soft seat/tip -	///////////////////////////////////////
Process type	Natural gas flow	//////////
Connection	1/2" NPT standard _	////////
Valve type	Flange-female, steel .	//////
Body configuration	Flare Pattern™ .	_////
Soft seat	PEEK .	
Packing	PTFE .	
Stem tip	Non-rotating	

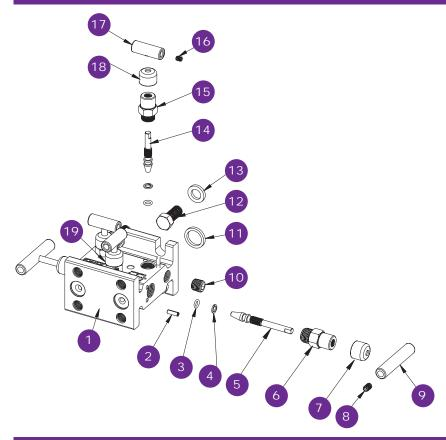






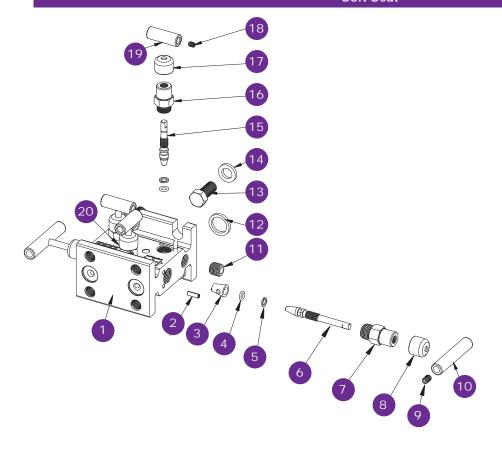
- 2**-**7/8"-

Hard Seat

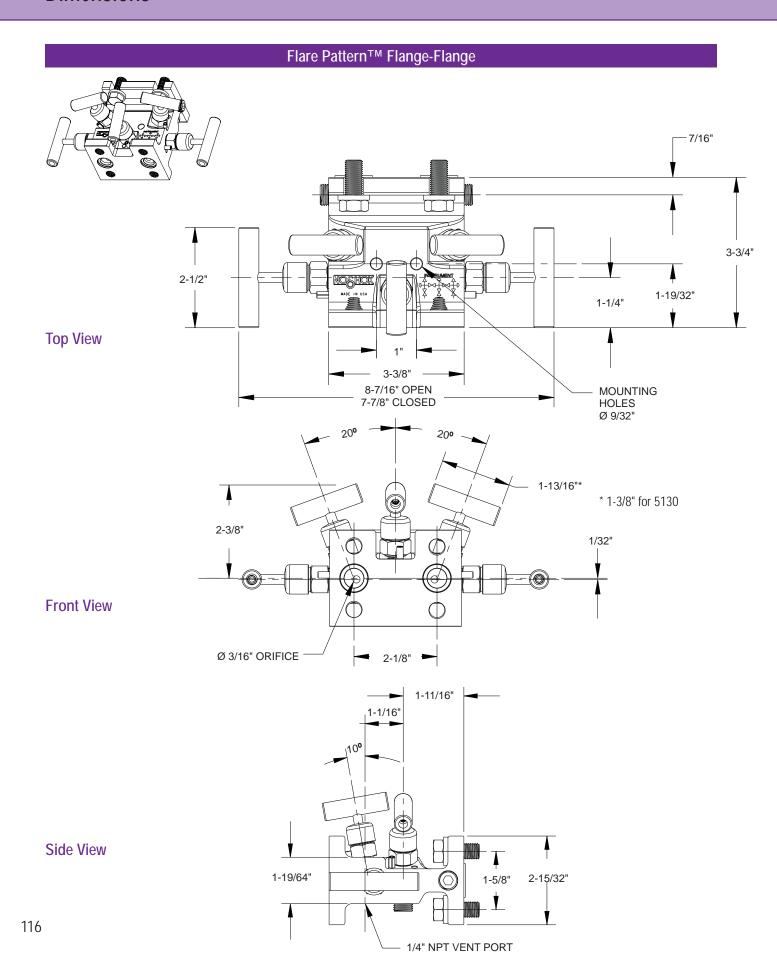


- 1 Valve body
- 2 Slotted spring pin
- 3 FKM o-ring 4 PTFE back-up ring
- 5 Valve stem
- 6 Valve bonnet
- 7 Blue dust cap
- 8 Set screw
- 9 Valve "T" handle
- 10 Plug
- 11 Gasket ring
- 12 Head bolt
- 13 Washer
- 14 Mini valve stem
- 15 Mini valve bonnet
- 16 Set screw
- 17 Mini valve "T" handle
- 18 Green dust cap
- 19 Red dust cap

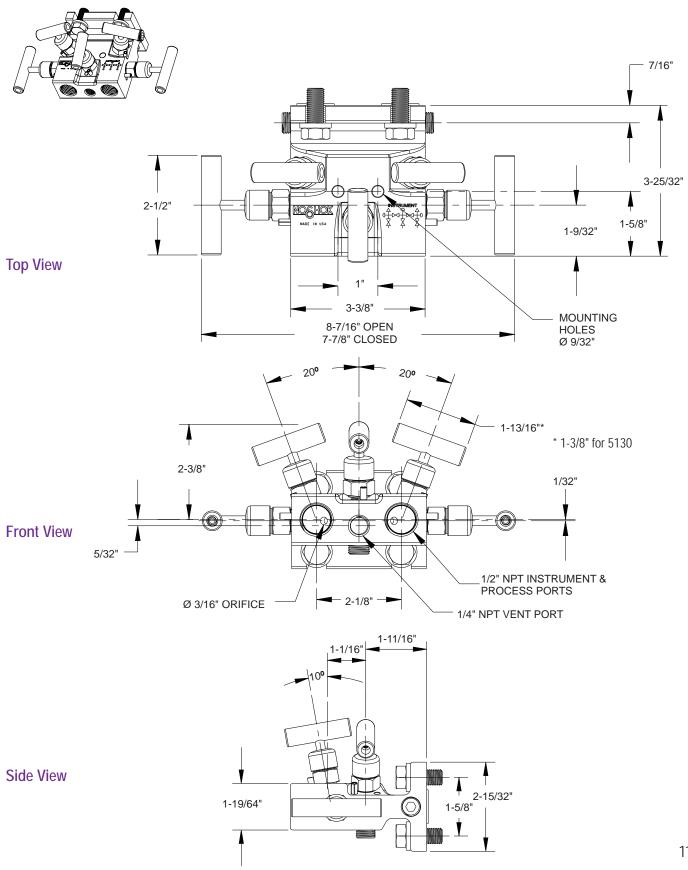
Soft Seat

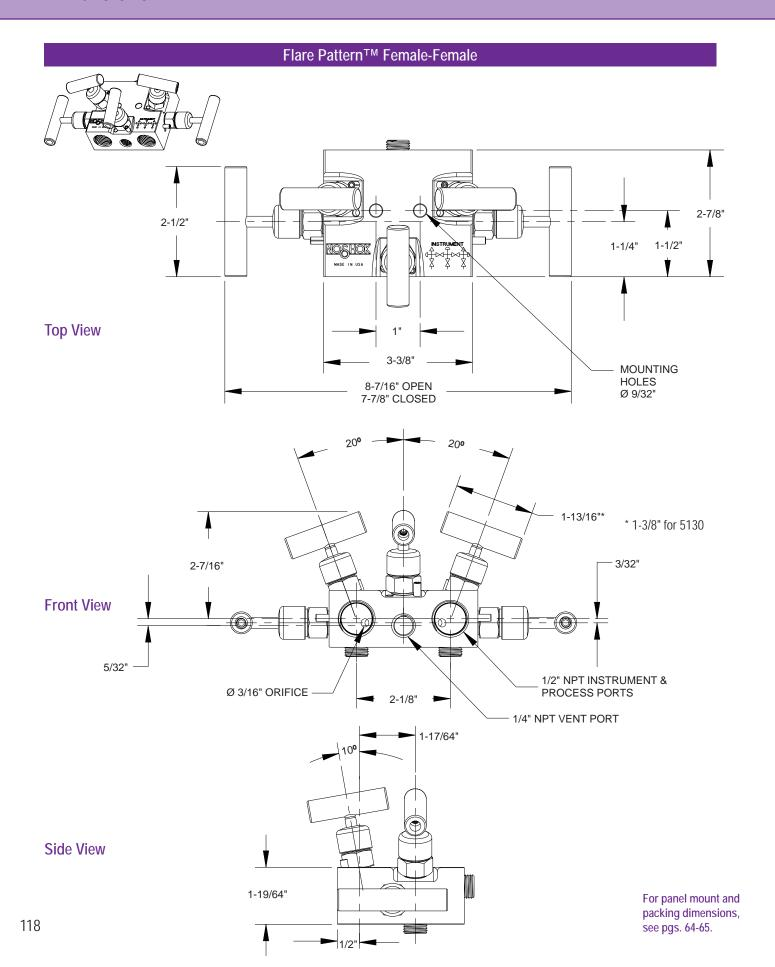


- 1 Valve body
- 2 Slotted spring pin
- 3 Delrin® seat
- 4 FKM o-ring
- 5 PTFE back-up ring
- 6 Valve stem
- 7 Valve bonnet
- 8 Blue dust cap
- 9 Set screw
- 10 Valve "T" handle
- 11 Plug
- 12 Gasket ring
- 13 Head bolt
- 14 Washer
- 15 Soft tip stem
- 16 Mini valve bonnet
- 17 Green dust cap
- 18 Set screw
- 19 Mini valve "T" handle
- 20 Red dust cap

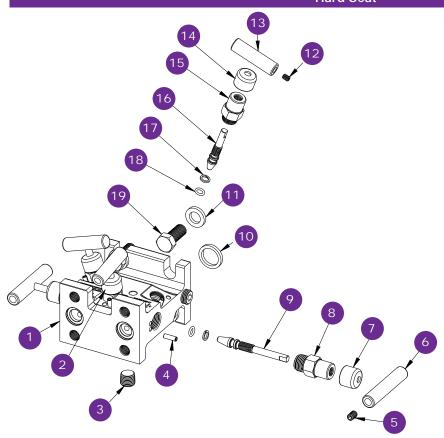


Flare Pattern™ Flange-Female



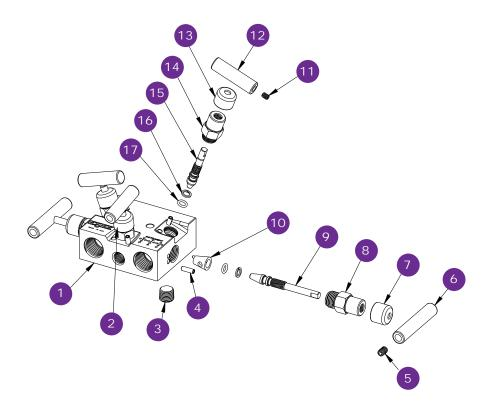


Hard Seat



- 1 Flare Pattern™ valve body
- 2 Red dust cap
- 3 Plug
- 4 Slotted spring pin
- 5 Set screw
- 6 Valve "T" handle
- 7 Blue dust cap
- 8 Valve bonnet
- 9 Valve stem
- 10 Gasket ring
- 11 Washer
- 12 Set screw
- 13 Mini valve "T" handle
- 14 Green dust cap
- 15 PTFE back-up ring
- 16 Valve stem
- 17 PTFE back-up ring
- 18 FKM o-ring
- 19 Head bolt

Soft Seat



- 1 Flare Pattern™ valve body
- 2 Red dust cap
- 3 Plug 4 Slotted spring pin
- 5 Set screw
- 6 Valve "T" handle
- 7 Blue dust cap
- 8 Valve bonnet
- 9 Valve stem
- 10 Soft seat
- 11 Set screw
- 12 Mini valve "T" handle
- 13 Green dust cap
- 14 Valve bonnet
- 15 Soft tip stem
- 16 PTFE back-up ring
- 17 FKM o-ring