Multiport, Hard Seat



Note: Shown with optional bleed plug.

200 SERIES

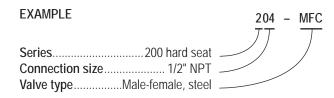
- Multiport design reduces the number of gauge and other instrument connections to permanent piping installations, decreasing possible leak paths
- Optional bleed plugs further allow pressure to be bled off without disturbing the permanent piping installation
- 100% helium leak tested to 1 x 10⁻⁴ ml/s for guaranteed performance and reliability
- 10,000 psi pressure rating @ 200 °F
- Blow-out proof stem provides a secondary stem seal in the full open position
- FKM o-ring seal and PTFE back-up ring below the stem threads to protect from corrosion and galling; PTFE or Grafoil® packing optional
- All stems are 316 stainless steel
- All stem threads are rolled for strength and ease of operation
- One-piece bonnet with a metal-to-metal seal to the valve body below the bonnet threads
- · Slotted spring pin to prevent accidental loosening
- Vinyl dust cap for bonnet and stem (non-packing)

SPECIFICATIONS					
Materials	Zinc-nickel plated steel, electropolished 316 stainless steel				
Connections	1/2" NPT to 3/4" NPT Male-female				
Pressure rating*	10,000 psi @ 200 °F				
Orifice size	0.187"				
Flow coefficient	C _V 0.44				
Stem seal & type	All 316 stainless steel stems with FKM o-ring and PTFE back-up ring below the threads, PTFE or Grafoil® packing optional				
Options	Panel mountings, o-ring materials, handles, packings, regulating stem and stem tips				
Weight	Approximately 2.2 lb.				

^{*} If a packing option is chosen, maximum pressure rating is 6,000 psi. Refer to the "Pressure vs. Temperature: Packing Style with Compatible Fluid" chart at the back of this catalog.

ORDERING INFORMATION							
SERIES	2 200 Series, I	hard seat					
CONNECTION SIZES	04 1/2" NPT	060	4 3/4" NPT male - 1/2" NPT female				
VALVE TYPES	MFC Male-Female	e, Steel MF	S Male-Female, Stainless Steel				

Please consult your local NOSHOK Distributor or NOSHOK, Inc. for availability and delivery information.



To meet all of your specific application requirements, the following additional options are available for these needle valves. To order all or any of these options, simply add them to the part number as shown in the diagram below.

NOTE 1: The example shown includes ALL possible additional options. Please include ONLY the options required for your application when building your part number. (EXAMPLE: 204-MFC-P1)

NOTE 2: When a packing option is selected, an o-ring option is NOT available.

ORDERING INFORMATION - ADDITIONAL OPTIONS									
PACKINGS [†]	P1	PTFE	P2	Grafoil*					
STEM TIPS	T1	Non-rotating (316 stainless)	T6	Ball (carbide)	Т8	Ball (Monel)			
	T5	Ball (440C stainless)	T7	Ball (ceramic)	Т9	Regulating hard			
O-RINGS*	EM1	EPDM	KZ1	FFKM (Kalrez* 3018 or equivalent)	NB1	NBR			
PANEL MOUNTINGS	PM1	Panel mount (1 nut)	PM2	Panel mount (2 nuts)					
HANDLES	HL1	1-13/16" Mini "T"	HL4	1-3/8" Phenolic	HL5	1-3/4" Phenolic			

Please consult your local NOSHOK Distributor or NOSHOK, Inc. for availability and delivery information.


† If a packing option is chosen, maximum pressure rating is 6,000 psi. Refer to the "Pressure vs. Temperature: Packing Style with Compatible Fluid" chart at the back of this catalog.

* Other o-ring materials available on request.

NOTE: Plugs and bleed plugs are available and can be ordered separately, see page 65.

Please note that the standard o-ring in all the NOSHOK valves is FKM and the standard handles are "T" handles (HL2).

The handle material will always match the material of the valve, unless otherwise specified. For example, the "T" handle (HL2) on the 204-MFC will be steel. When only the standard configuration is needed, no additional designations are necessary. Please consult the factory for special application requests.

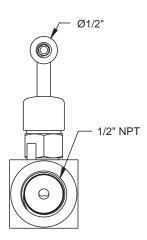


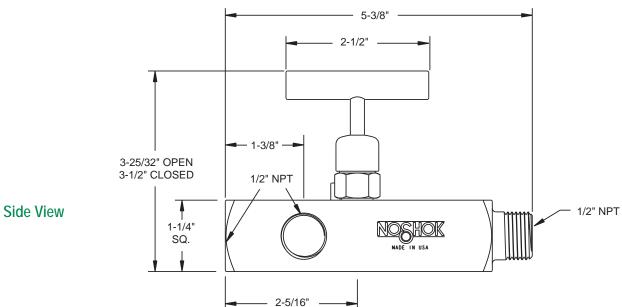
Dimensions

Male-Female



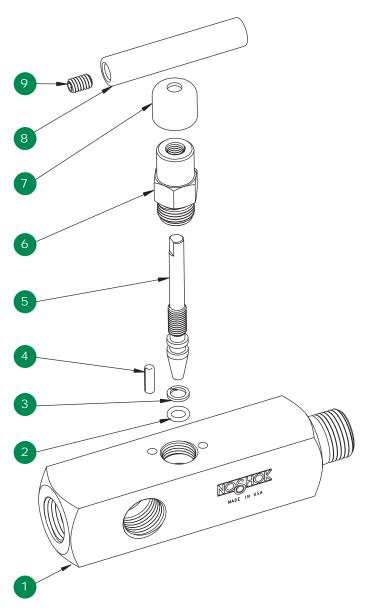






Multiport, Hard Seat

Option With Packing



- 1 Valve body
- 2 FKM o-ring 3 PTFE back-up ring 4 Slotted spring pin
- 5 Valve stem
- 6 Valve bonnet
- 7 Dust cap
- 8 Valve "T" handle 9 Set screw

- 1 Valve packing stem
 2 Valve packing bonnet
 3 Packing washer
 4 Packing
 5 Packing washer
 6 Jam nut

- 7 Packing adjustment screw