

## **FIBERTRAC 31**

# 4 ... 20 mA/HART - four-wire

## Radiation-based sensor for continuous level and interface measurement



## **Application area**

The FIBERTRAC 31 is a radiation-based sensor for continuous measurement of liquids and bulk solids. It is suitable for level and interface measurement under extreme process conditions, in aggressive products or products with critical properties. The FIBERTRAC 31 delivers precise measuring results even under the toughest application conditions.

#### Your benefit

- · High plant availability through non-contact measurement
- Simple mounting on round and conical vessels thanks to flexible detector.
- Cost savings through use of only one sensor for measuring ranges up to 7 m

#### **Function**

In radiation-based measurement, a Caesium-137 or Cobalt-60 isotope emits focussed gamma rays. A special sensor on the opposite side of the vessel receives this radiation. The scintillator of the sensor converts these gamma rays into signals, the number of which is detected and evaluated. Since gamma rays are attenuated when penetrating matter, the sensor is able to calculate the level, the limit level, the density and the mass flow rate from the intensity of the received radiation.

Technical data	
Measuring range	1 7 m (3.28 22.97 ft)
Repeatability	±0.5 % at -20 °C +50 °C (-4 °F +122 °F)
Ambient, storage and transport temperature	-20 °C +50 °C (-4 °F +122 °F) Extended range available
Voltage supply	
Operating voltage	20 72 V DC; 20 253 V AC, 50/60 Hz
Max. power consumption	4 W; 6 VA
Analogue input	
Input type	4 20 mA passive
Internal load	250 Ω
Switching input	
Input type	
- Open Collector	10 mA
- Relay contact	100 mA
Relay output	
Switching voltage	min. 10 mV, max. 253 V AC, 253 V DC
Switching current	min. 10 $\mu$ A, max. 3 A AC, 1 A DC
Breaking capacity	min. 50 mW, max. 750 VA AC, 40 W DC
Current output	
Range	4 20 mA/HART, active or passive
Max. load	$500~\Omega$ (300 $\Omega$ with intrinsically safe IS)
Switching output	
Type of output	NPN transistor output (floating)
Switching voltage	< 55 V DC
Load current	< 400 mA
Weight	4.5 kg (10 lbs) + 0.0027 kg/mm (0.005952 lbs/mm)
SIL qualification	Optionally up to SIL2

## Materials/Scintillator

The detector rod consists of galvanized steel with a Santoprene rubber coating. Polystyrene is used as scintillation material.

## **Housing versions**

The housing is available as double chamber version of Aluminium or stainless steel in protection class IP 66/IP 67.

#### **Electronics versions**

The instruments are available in different electronics versions. Apart from the four-wire electronics with 4  $\dots$  20 mA/HART, two purely digital versions with Profibus PA and Foundation Fieldbus are possible.

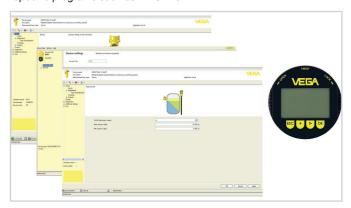
## Approvals

You can find detailed information on the existing approvals in the "configurator" on our homepage at <a href="www.vega.com/configurator">www.vega.com/configurator</a>.



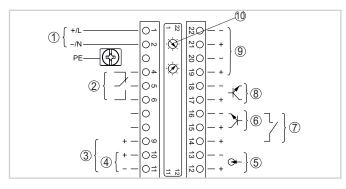
## Operation

The adjustment of the instrument is carried out via the optional display and adjustment module PLICSCOM or via a PC with the adjustment software PACTware and corresponding DTM. Further adjustment options are available via HART communicator as well as manufacturer-specific programs such as  $\mathsf{AMS}^{\mathsf{TM}}$  or PDM.



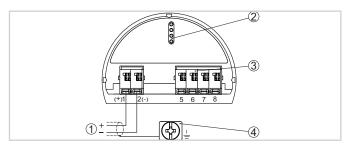
## **Electrical connection**

Two connection chambers are available. Depending on the instrument version, the signal output is either in the primary or in the secondary chamber.



Primary terminal connections

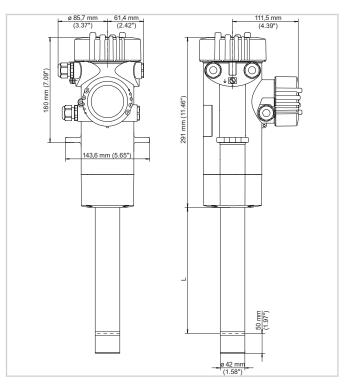
- 1 Voltage supply
- 2 Relay output
- 3 Signal output 4 ... 20 mA/HART active
- 4 Signal output 4 ... 20 mA/HART passive
- 5 Signal input 4 ... 20 mA
- 6 Switching input for NPN transistor
- 7 Switching input floating
- 8 Transistor output
- 9 Interface for sensor-sensor communication
- 10 Setting the bus address for sensor-sensor communication (MGC)



Secondary terminal connections

- 1 4 ... 20 mA output option (only intrinsically safe instruments)
- 2 PLICSCOM connection
- 3 Connections for external indication (VEGADIS 61)
- 4 Ground connection

## **Dimensions**



**Dimensions FIBERTRAC 31** 

#### Information

You can find further information on the VEGA product line on our homepage <u>www.vega.com</u>.

In the download section under <a href="https://www.vega.com/downloads">www.vega.com/downloads</a> you'll find free operating instructions, product information, brochures, approval documents, instrument drawings and much, much more.

## Instrument selection

With the "Finder" at <a href="www.vega.com/finder">www.vega.com/finder</a> and "VEGA Tools" you can select the most suitable measuring principle for your application. You can find detailed information on the instrument versions in the "Configurator" at <a href="www.vega.com/configurator">www.vega.com/configurator</a> and "VEGA Tools".

## Contact

You can find the VEGA agency serving your area on our homepage <a href="https://www.vega.com">www.vega.com</a>.