Low frequency isolated sensor with high EMI resistance HV100LF and HV200LF series



Wilcoxon's HV series are innovative accelerometers designed for demanding applications requiring high electrical isolation between the sensor and machine. HV sensors are designed to withstand arcing between the sensor base and its internal electronics to levels as high as 6,000 volts. The sensors offer improved EMI-resistance in areas where high electromagnetic interference occurs such as wind turbines, railway systems and other high-voltage generators. The low frequency series has superior performance down to 0.1 Hz.

HV series sensors can pass a HiPot test of >6,000 volts from sensor electronics to mounting base. This high isolation prevents energy from arcing through the sensor offering better protection of the associated equipment. Improvements in EFT and ESD resistance improves survability during extreme transient events. The HV series come with a variety of mounting options to ensure compatibility with every application.

HV models	Output connector	Integral mounting	Sensitivity
HV100LF		M8 x 1.25	100 mV/g
HV100LF-500	4 pin M12	IVIO X 1.25	500 mV/g
HV101LF		1/4-28 UNF	100 mV/g
HV101LF-500			500 mV/g
HV102LF		M6	100 mV/g
HV102LF-500		MO	500 mV/g
HV200LF	2 pin MIL-5015	1/4-28 UNF	100 mV/g
HV200LF-500		1/4-20 UNF	500 mV/g
HV201LF		M8 x 1.25	100 mV/g
HV201LF-500		1.20	500 mV/g
HV202LF		M6	100 mV/g
HV202LF-500			500 mV/g

Note: Due to continuous process improvement, specifications are subject to change without notice. This document is cleared for public release.

Wilcoxon Sensing Technologies 20511 Seneca Meadows Parkway Germantown, MD 20876 info@wilcoxon.com

Tel: (301) 330 8811 Fax: (301) 330 8873 www.wilcoxon.com



Key features

- Ultra low frequency sensors
- Ideal for power
 generation applications
- Rapid shock recovery
- Hermetically sealed
- Case-base isolation min 6 kV
- EMI-protected
- Manufactured in an approved ISO 9001 facility

Certifications

CE

Wilcoxon Sensing Technologies An Amphenol Company



Low frequency isolated sensor with high EMI resistance HV100LF and HV200LF series

SPECIFICATIONS		LF series	LF-500 series	
Sensitivity, ±5%, 25° C		100 mV/g	500 mV/g	Contact
Acceleration range, VDC > 22V		80 g peak	10 g peak	
Amplitude nonlinearity		1%		Wilcoxon Sensing
Frequency response:	± 5% ± 10%	0.35 - 5,000 Hz 0.25 - 7,000 Hz		Technologies 20511 Seneca Meadows Parkway
	±3dB	0.1 - 11,000 Hz		Germantown, MD 20876, USA
Resonance frequency, nominal		28 kHz 5% of axial		Tel: +1 301 330 8811
Transverse sensitivity, max	–25° C	-10%		Fax: +1 301 330 8873
Temperature response:	-25° C +120° C	-10% +15%		info@wilcoxon.com
Temperature range		–50 to +120° C		www.wilcoxon.com
Voltage source Current regulating diode		18 - 30 VDC 2 - 10 mA		
	tween ,000 VDC ,000 VAC	1 min 1 min		
Spectral	o 25 kHz 10 Hz 100 Hz 1,000 Hz	400 µg rms 10 µg/√Hz 5 µg/√Hz 5 µg/√Hz	250 μg rms 3 μg/√Hz 2 μg/√Hz 2 μg/√Hz	
Output impedance, max		100 Ω	300 Ω	
Impedance, between connector	r and base DC 100 Hz 1.0 kHz 10 kHz	>100 GΩ >100 MΩ >10 MΩ >1 MΩ		
Bias output voltage		13 VDC		
Grounding		case isolated, interr	nally shielded	
Vibration limit		500 g peak		
Shock limit		5,000 g peak	-	
Electromagnetic sensitivity, equ	uiv. g, max	70 µg/gauss		
Sealing		hermetic		
Base strain sensitivity, max		0.0002 g/µstrain		
Sensing element design		PZT, shear		
Sensor case material		stainless steel		
Isolation material		ceramic		
Recommended cabling		J10 / J9T2A		

Note: Due to continuous process improvement, specifications are subject to change without notice. This document is cleared for public release.

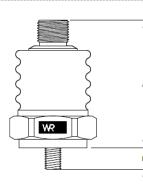
Wilcoxon Sensing Technologies 20511 Seneca Meadows Parkway Germantown, MD 20876 info@wilcoxon.com

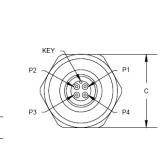
Tel: (301) 330 8811 Fax: (301) 330 8873 www.wilcoxon.com Wilcoxon Sensing Technologies An Amphenol Company

Low frequency isolated sensor with high EMI resistance HV100LF and HV200LF series

HV100LF series specifications

	HV100LF series	HV101LF series	HV102LF series
Output connector ¹	4 pin M12	4 pin M12	4 pin M12
Integral mounting	M8 x 1.25	1/4-28 UNF	M6 x 1.00
Dimensions	Α	1.98 in (50.3 mm)	
	В	0.33 in (8.4 mm)	
	С	1.21 in (30.8 mm)	
Weight		126 grams (4.44 oz)	

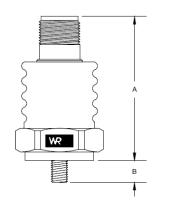


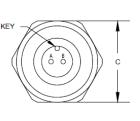


Connections	
Function	Connector pin
signal	P1
to pin 3 inner shield	P2
common	P3
case	P4
connector shell	case

HV200LF series specifications

		HV200LF series	HV201LF series	HV202LF series
Output connector ¹		2 pin MIL-5015	2 pin MIL-5015	2 pin MIL-5015
Integral mounting		1/4-28 UNF	M8 x 1.25	M6 x 1.00
Dimensions	Α		2.21 in (56.0 mm)	
	В		0.33 in (8.4 mm)	
	С		1.21 in (30.8 mm)	
Weight			122 grams (4.35 oz)	





Connections	
Function	Connector pin
signal	A
common	В
connector shell	case

Note: Due to continuous process improvement, specifications are subject to change without notice. This document is cleared for public release.

Wilcoxon Sensing Technologies 20511 Seneca Meadows Parkway Germantown, MD 20876 info@wilcoxon.com

Tel: (301) 330 8811 Fax: (301) 330 8873 www.wilcoxon.com Wilcoxon Sensing Technologies An Amphenol Company



Contact

Wilcoxon Sensing Technologies

20511 Seneca Meadows Parkway Germantown, MD 20876, USA

Tel: +1 301 330 8811 Fax: +1 301 330 8873

info@wilcoxon.com

www.wilcoxon.com

Notes:

¹ For best performance, it is recommended that the connector shell be tied to the cable shield.

Recommended connector: 75S