

VEGADIS 82

4 ... 20 mA/HART

External display and adjustment unit for 4 ... 20 mA/HART sensors



Application area

VEGADIS 82 is suitable for measured value indication and adjustment of 4 ... 20 mA/HART sensors. The instrument is looped directly into the signal line at any location. It operates as a pure display instrument in a 4 ... 20 mA current loop and can hence be used as external display for a four-wire sensor or VEGAMET signal conditioning instrument with an active 4 ... 20 mA output.

Your benefit

- Time and cost saving with the parameter adjustment on site with PLICSCOM
- Reliable and easy adjustment through clear text indication with graphic support
- Universal use through HART standard parameters

Function

When used with a 4 ... 20 mA/HART sensor, the VEGADIS 82 operates as display and HART adjustment unit. The parameter adjustment of the sensor is carried out via HART communication. During the parameter adjustment, the VEGADIS 82 works as Master to the sensor. The housing of VEGADIS 82 contains a filter element for ventilation. Hence the insturment is also used for atmospheric pressure compensation of a connected submersible pressure transmitter.

Technical data	
General data	
Materials	
- Housing	plastic PBT, Alu die-casting, 316L
 Inspection window in housing lid for display and adjustment module 	Polycarbonate (UL-746-C listed)
 Ground terminal 	316Ti/316L
Weight approx.	0.35 kg (0.772 lbs)
Signal and supply circui	t
Voltage loss (4 20 mA)	
 Without lighting max. 	1.7 V
 With lighting max. 	3.2 V
Current range	3.5 22.5 mA
Display and adjustment	module
Indication	LC display in dot matrix
Adjustment elements	4 keys
Protection rating	
- unassembled	IP 20
- mounted into VEGADIS 82 without cover	IP 40
Materials	
- Housing	ABS
 Inspection window 	Polyester foil
Ambient conditions	
Storage and transport temperature	-40 +80 °C (-40 +176 °F)
Ambient temperature	-20 +70 °C (-4 +158 °F)
Electromechanical data Options of the cable entry	
- Cable gland	M20 x 1.5 (cable: ø 5 9 mm)
- Cable entry	½ NPT
Wire cross-section (spring	-loaded terminals)
- Massive wire, stranded wire	0.2 2.5 mm ² (AWG 24 14)
 Stranded wire with end sleeve 	0.2 1.5 mm ² (AWG 24 16)
Electrical protective mea	asures
Protection rating	
- Housing, plastic	IP 66/IP 67, NEMA Type 4X
 Housing for panel mounting (mounted) 	IP 40, NEMA Type 1
- Housing Aluminium.	IP 66/IP 68 (0.2 bar) NEMA Type 6P

Housing Aluminium, IP 66/IP 68 (0.2 bar), NEMA Type 6P stainless steel

Approvals

You can find detailed information on the existing approvals in the "*con-figurator*" on our homepage at <u>www.vega.com/configurator</u>.



Operation

Adjustment on VEGADIS 82

The adjustment of the instrument as well as the connected sensor is carried out via the optional display and adjustment module PLICSCOM. Another adjustment possibility is via a PC with the adjustment software PACTware and respective DTM. The PC is connected to the VEGADIS 82 via the interface adapter VEGACONNECT.

Wireless adjustment via Bluetooth

The Bluetooth version of display and adjustment module enables a wireless connection to standard adjustment units. This can be smartphones/tablets with iOS or Android operating system or PCs with PACTware and Bluetooth USB adapter.



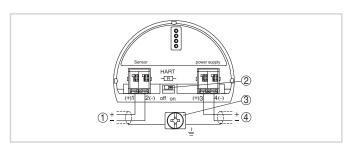
Wireless connection to standard operating devices

Adjustment is hence carried out via a free-of-charge app from the Apple App Store or the Google Play Store or via the adjustment software PACTware and respective DTM.



Adjustment via PACTware or app

Electrical connection



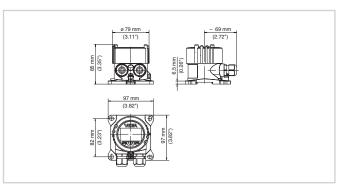
Wiring plan VEGADIS 82 4 ... 20 mA/HART

- 1 To the sensor
- 2 Switch for communication resistor (on = activated, off = deactivated)
- 3 Ground terminal for connection of the cable screen
- 4 For power supply

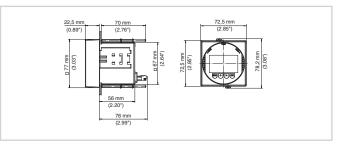
You can find details on electrical connection in the instrument operating instructions at <u>www.vega.com/downloads</u>.

Specification sheet

Dimensions



VEGADIS 82 with plastic housing



VEGADIS 82 with plastic housing for panel mounting

Information

You can find further information on the VEGA product line on our homepage <u>www.vega.com</u>.

In the download section under <u>www.vega.com</u> you'll find free operating instructions, product information, brochures, approval documents, instrument drawings and much, much more.

Contact

You can find the VEGA agency serving your area on our homepage www.vega.com.