ilcoxon sensing technologies

HV100 and HV200 series





Wilcoxon's HV series are innovative accelerometers designed for demanding applications requiring high electrical isolation between the sensor and machine. HV sensors are designed to withstand arcing between the sensor base and its internal electronics to levels as high as 6,000 volts. The sensors offer improved EMI-resistance in areas where high electromagnetic interference occurs such as wind turbines, railway systems and other high-voltage generators.

HV series sensors can pass a HiPot test of >6,000 volts from sensor electronics to mounting base. This high isolation prevents energy from arcing through the sensor offering better protection of the associated equipment. Improvements in EFT and ESD resistance improves survability during extreme transient events. The HV series come with a variety of mounting options to ensure compatibility with every application.

HV models	Output connector	Integral mounting	
HV100		M8 x 1.25	
HV101	4 pin M12	1/4-28 UNF	
HV102		M6	
HV200		1/4-28 UNF	
HV201	2 pin MIL-5015	M8 x 1.25	
HV202		M6	

Key features

- Ideal for power generation applications
- Rapid shock recovery
- Hermetically sealed
- Case-base isolation min 6 kV
- EMI-protected
- Manufactured in an approved ISO 9001 facility

Certifications



Note: Due to continuous process improvement, specifications are subject to change without notice. This document is cleared for public release.

Wilcoxon Sensing Technologies 20511 Seneca Meadows Parkway Germantown, MD 20876 info@wilcoxon.com

Tel: (301) 330 8811 Fax: (301) 330 8873 www.wilcoxon.com

wilcoxon sensing technologies

HV100 and HV200 series

SPECIFICATIONS

SPECIFICATIONS		
Sensitivity, ±5%, 25° C		100 mV/g
Acceleration range, VDC > 22V		80 g peak
Amplitude nonlinearity		1%
Frequency response:	± 5% ± 10% ± 3 dB	3 - 5,000 Hz 1 - 7,000 Hz 0.5 - 12,000 Hz
Resonance frequency		25 kHz
Transverse sensitivity, max		5% of axial
Temperature response:	–40° C ·120° C	–10% +10%
Temperature range		–40 to +120° C
Voltage source Current regulating diode		18 - 30 VDC 2 - 10 mA
•	reen 00 VDC 00 VAC	1 min 1 min
	25 kHz 10 Hz 100 Hz 000 Hz	700 μg 10 μg/√Hz 5 μg/√Hz 5 μg/√Hz
Output impedance		100 Ω
Impedance, between connector a	nd base DC 100 Hz 1.0 kHz 10 kHz	>100 GΩ >100 MΩ >10 MΩ >1 MΩ
Bias output voltage		12 VDC
Grounding		case isolated, internally shielded
Vibration limit		500 g peak
Shock limit		5,000 g peak
Electromagnetic sensitivity, equiv	v. g, max	70 μg/gauss
Sealing		hermetic
Base strain sensitivity		<0.0002 g/µstrain
Sensing element design		PZT, shear
Sensor case material		stainless steel
Isolation material		ceramic
Recommended cabling		J10 / J9T2A

Contact

Wilcoxon Sensing Technologies

20511 Seneca Meadows Parkway Germantown MD 20876, USA

Tel: +1 301 330 8811 Fax: +1 301 330 8873

info@wilcoxon.com

www.wilcoxon.com

Note: Due to continuous process improvement, specifications are subject to change without notice. This document is cleared for public release.

Wilcoxon Sensing Technologies 20511 Seneca Meadows Parkway Germantown, MD 20876 info@wilcoxon.com

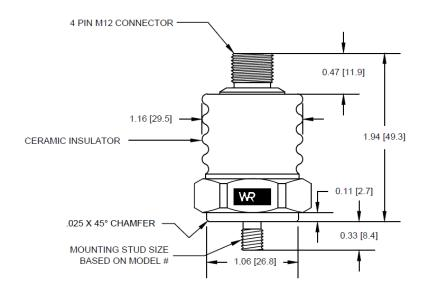
Tel: (301) 330 8811 Fax: (301) 330 8873 www.wilcoxon.com

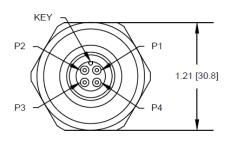


HV100 and HV200 series

HV100 series specifications

		HV100	HV101	HV102
Output connector ¹		4 pin M12	4 pin M12	4 pin M12
Integral mounting		M8 x 1.25 x 8.4 mm	1/4-28 UNF x 0.33 in	M6 x 1.00 x 6.2 mm
Mounting torque, recommended		40 in-lb / 4.5 Nm	30 in-lb / 3.4 Nm	30 in-lb / 3.4 Nm
Dimensions	Α	•	1.93 in (49.5 mm)	•
	В		0.325 in (8.3 mm)	
	С		1.21 in (31.0 mm)	
Weight			126 grams (4.44 oz)	





Connections	
Function	Connector pin
signal	P1
to pin 3 inner shield	P2
common	P3
case	P4
connector shell	case

Contact

Wilcoxon Sensing Technologies

20511 Seneca Meadows Parkway Germantown MD 20876, USA

Tel: +1 301 330 8811 Fax: +1 301 330 8873

info@wilcoxon.com

www.wilcoxon.com

Notes:

¹ For best performance, it is recommended that the connector shell be tied to the cable shield.

Recommended connector: R75S

Note: Due to continuous process improvement, specifications are subject to change without notice. This document is cleared for public release.

Wilcoxon Sensing Technologies 20511 Seneca Meadows Parkway Germantown, MD 20876 info@wilcoxon.com

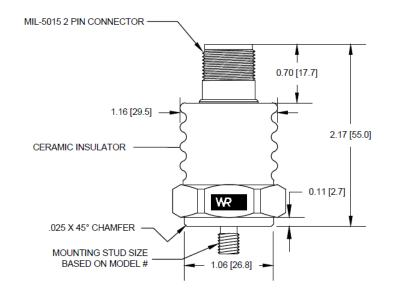
Tel: (301) 330 8811 Fax: (301) 330 8873 www.wilcoxon.com

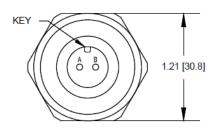


HV100 and HV200 series

HV200 series specifications

		HV200	HV201	HV202
Output connector ¹		2 pin MIL-5015	2 pin MIL-5015	2 pin MIL-5015
Integral mounting		1/4-28 UNF x 0.33 in	M8 x 1.25 x 8.4 mm	M6 x 1.00 x 6.2 mm
Mounting torque, recommended		30 in-lb / 3.4 Nm	40 in-lb / 4.5 Nm	30 in-lb / 3.4 Nm
Dimensions	Α	•	2.15 in (55.1 mm)	
	В		0.325 in (8.3 mm)	
	С		1.21 in (31.0 mm)	
Weight			122 grams (4.35 oz)	





Connections	
Function	Connector pin
signal	А
common	В
connector shell	case

Contact

Wilcoxon Sensing Technologies

20511 Seneca Meadows Parkway Germantown MD 20876, USA

Tel: +1 301 330 8811 Fax: +1 301 330 8873

info@wilcoxon.com

www.wilcoxon.com

Notes

¹ For best performance, it is recommended that the connector shell be tied to the cable shield.

Recommended connector: R6Q

Note: Due to continuous process improvement, specifications are subject to change without notice. This document is cleared for public release.

Wilcoxon Sensing Technologies 20511 Seneca Meadows Parkway Germantown, MD 20876 info@wilcoxon.com

Tel: (301) 330 8811 Fax: (301) 330 8873 www.wilcoxon.com