VEGA

VEGAMET 625

Signal conditioning and display instrument for level sensors



Application area

The VEGAMET 625 signal conditioning instrument powers the connected 4 ... 20 mA/HART sensor, processes and displays the measured values received via HART multidrop. The VEGAMET 625 is ideal for simple control tasks in level, gauge, interface, differential and process pressure measurement. For inventory management in remote storage silos, interfaces for remote data transmission are integrated. Comprehensive adjustment functions allow individual adaptations to the respective application.

Your benefit

- Versatile use through three scalable current outputs for control of indicating instruments and connected systems such as e.g. PLCs
- Simple integration into the Intranet/Extranet via integrated web server
- Simple data recording and history retrieval via integrated measured value memory

Function

The VEGAMET 625 signal conditioning instrument powers two HART sensors and processes their measured values. Through an adjustment on the VEGAMET, these measured values can be individually scaled/linearised and transferred to downstream systems via the current outputs. Beside the graphic-capable indication there are three operating relays that serve as limit alarms for control tasks.

With instruments with optional interface, measured values can be retrieved via modem or network and indicated with the aid of a web browser or WEB-VV. In addition, it is possible to send a measured value or message via e-mail.

Technical data

Series Module unit with plug-in socket for mount-

ing on carrier rail (35 x 7.5 according to

DIN EN 50022/60715)

Connection terminals

Type of terminal
 Max. wire cross-section
 1.5 mm² (AWG 16)

Operating voltage 20 ... 253 V AC, 50/60 Hz, 20 ... 253 V DC

Max. power consumption 12 VA; 7.5 W

Sensor input

Number of sensors 2 x VEGA HART sensors

Type of input (selectable)

Active input
 Passive input
 Sensor supply through VEGAMET 625
 Sensor has an own power supply

Measured value transmission

- HART multidrop pro- digital for VEGA HART sensors

tocol

Relay outputs

Quantity 3 x operating relay, 1 x fail safe relay
Switching voltage min. 10 mV DC, max. 250 V AC/DC
Switching current min. 10 µA DC, max. 3 A AC, 1 A DC
Breaking capacity min. 50 mW, max. 750 VA, max. 40 W DC

Current outputs

Quantity 3 x outputs

Range 0/4 ... 20 mA, 20 ... 0/4 mA

Max. load 500 Ω

Ethernet interface (optional)

Quantity 1 x, cannot be combined with RS232

Data transmission 10/100 MBit

RS232 interface (optional)

Quantity 1 x, cannot be combined with Ethernet

Indicators

Measured value indication

Graphic-capable LC display, with lighting
 50 x 25 mm, digital and quasianalogue display

- Max. indicating range -99999 ... 99999

LED displays

- Status, operating volt- 1 x LED green

age

Status, fault signalStatus operating relay3 x LED yellow

1/2/3
- Status interface 1 x LED green

Ambient conditions

Ambient temperature -20 ... +60 °C (-4 ... +140 °F)

Electrical protective measures

Protection rating

Instrument IP 30Terminal socket IP 20

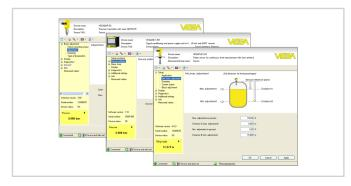


Approvals

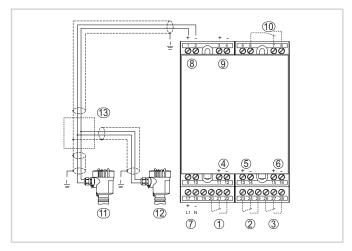
You can find detailed information on the existing approvals in the "configurator" on our homepage at www.vega.com/configurator.

Operation

The adjustment of VEGAMET 625 is menu-driven via four keys in the front and a clear, graphic-capable LC display with background lighting. As an alternative, parameter adjustment of the instrument is also possible via the adjustment software PACTware and the respective DTM.



Electrical connection

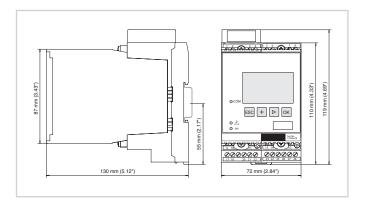


Connection VEGAMET 625 with two-wire sensors

- 1 Internal operating relay 1
- 2 Internal operating relay 2
- 3 Internal operating relay 3
- 4 Internal current output 1
- 5 Internal current output 2
- 6 Internal current output 3
- 7 Voltage supply of VEGAMET 625
- 8 Measurement data input with sensor supply (active input)
- 9 Measurement data input (passive input), not in Ex ia
- 10 Internal fail safe relay
- 11 HART two-wire sensor with Multidrop address 1
- 12 HART two-wire sensor with Multidrop address 2
- 13 Distributor

You can find details on electrical connection in the instrument operating instructions on our homepage at www.vega.com/downloads.

Dimensions



Information

You can find further information on the VEGA product line on our homepage www.vega.com.

In the download section under www.vega.com/downloads you'll find free operating instructions, product information, brochures, approval documents, instrument drawings and much, much more.

Contact

You can find the VEGA agency serving your area on our homepage www.vega.com.