

Non-Hazardous Areas Adjustable Pressure Switch

605V* Diaphragm Sensor



DESCRIPTION

- Highly reliable devices utilizing the CCS Dual-Snap® Belleville disc spring principle pioneered by CCS' engineers.
- Engineering based on aerospace technology.
- Rigid, midsize and internally adjustable for convenient field set point adjustment.
- Repeatable and stable set points.
- · Vibration and shock resistant.
- High cycle life.
- High over-pressure capability. (System and Proof)
- Various options for wetted materials and electrical ratings to meet a wide range of application requirements and media compatibility.
- Suitable for ultra low pressure and vacuum to pressure applications.

SHIPPING WEIGHT: APPROXIMATELY 40 OUNCES (1134 GRAMS)

SERIES:

605V*

ADJUSTABLE SET POINT RANGE: VACUUM:

1 to 28.5" Hg 25 to 724 mm Hg

OPERATING TEMPERATURE:

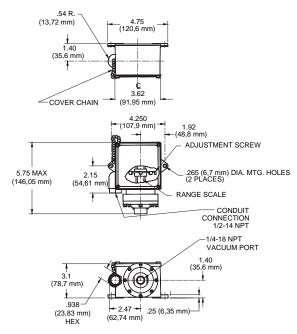
Temperature limits change with o-ring selection.

-40° to 186°F -40° to 86°C

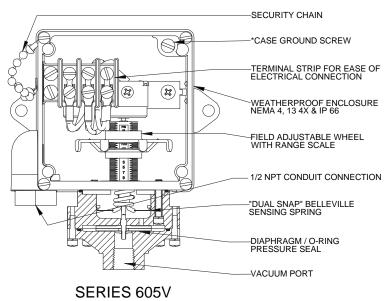
STANDARD FEATURES:

- CE Mark
- CRN
- NEMA: 4,13 / IP65
- Weatherproof
- Internal Case Ground
- U.L. Listed (File No. E72038)
- NACE MR0175 / ISO 15156

INSTALLATION DRAWING



DESIGN PRINCIPLES



FIELD SETTING: Open access cover. Adjust wheel as illustrated. Clockwise to increase settings. Counterclockwise to decrease settings.

NOTE: DO NOT USE ELECTRICAL HEX FOR TORQUING.





Non-Hazardous Areas Adjustable Pressure Switch

605V* Diaphragm Sensor

OPERATING AND ORDERING DATA

SERIES 605V*	WETTED PARTS: 1/4"-18 NPT ALUMINUM PRESSURE PORT, POLYIMIDE DIAPHRAGM, BUNA N O-RING					
	ADJUSTABLE SET POINT RANGE		APPROX.	SYSTEM		
	INCREASING VACUUM INCHES Hg (mm Hg)	DECREASING VACUUM INCHES Hg (mm Hg)	DEAD BAND INCHES Hg (mm Hg)	PRESSURE PSIG (BAR)	PROOF PRESSURE PSIG (BAR)	
605V*1	3.5-28.5 (89-724)	1-26 (25-660)	2.5 (64)	150 (10.3)	250 (17.2)	
SERIES 605VZ*	WETTED PARTS: 1/2"-14 NPT 316 STAINLESS STEEL PRESSURE PORT, POLYIMIDE DIAPHRAGM, VITON O-RING					
	ADJUSTABLE SET POINT RANGE		APPROX.	SYSTEM	DD 005 DD 500 UD 5	
	INCREASING VACUUM INCHES Hg (mm Hg)	DECREASING VACUUM INCHES Hg (mm Hg)	DEAD BAND INCHES Hg (mm Hg)	PRESSURE PSIG (BAR)	PROOF PRESSURE PSIG (BAR)	
605VZ*1	3.5-28.5 (89-724)	1-26 (25-660)	2.5 (64)	150 (10.3)	250 (17.2)	

HOW TO ORDER

Follow these steps to build your part number:

- Specify the series based on your required set point, range, dead band, system pressure and proof pressure.
- 2. Add desired options model code letter.
- Add the applicable standard suffix number.

(Ex: 604GVZ2-7005)

PRESSURE CONVERSION

1 BAR = 14.5 PSI 1 kPa = 0.145 PSI

OPTIONAL STANDARD MODIFIED SUFFIXES

7005: Viton/Dacron Diaphragm, Viton O-Ring & Stainless Steel Port Cap (Z Models only)

7008: Gold Contacts

7011: Stainless Steel Diaphragm

OPTIONS MODEL CODES

A: Viton® O-Ring (STD on VZ models) F: Ethylene Propylene

O-Ring J: CSA Approved (File No. LR22665)

(SPDT ONLY)
M:DPDT Electrical

X: Double Break Switching Element

Note: Additional modified standard suffixes are available, consult CCS sales department or CCS Representative.

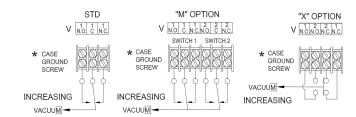
ELECTRICAL CHARACTERISTICS

RATING OF SWITCH ELEMENT

		AMPERES				
'	VOLTS	SPDT	DPDT "M"	Dbl Brk "X"		
		Res.	Res.	Res.		
125 AC	- 50/60 Hz	15	5	15		
250 AC	- 50/60 Hz	15	5	15		
480 AC	- 50/60 Hz	15	-	15		
28 DC		6	5	-		
125 DC		.5	.5	1		
250 DC		.2	-	.5		
*125 AC	- 50/60 Hz	1 max	1 max	-		
*30 DC		1 max	1 max			
*Gold Contacts -7008 Suffix						

SCHEMATIC AND WIRING CODE

Note: In gage mode, wiring diagram will be in reverse.



CERTIFICATIONS

Consult CCS website for complete certification and approval listing.