### Parker Worldwide

AE - UAE, Dubai Tel: +971 4 8127100 parker.me@parker.com

**AR – Argentina**, Buenos Aires Tel: +54 3327 44 4129

AT - Austria, Wiener Neustadt Tel: +43 (0)2622 23501-0 parker.austria@parker.com

AT - Eastern Europe, Wiener Neustadt Tel: +43 (0)2622 23501 970 parker.easteurope@parker.com

AU - Australia, Castle Hill Tel: +61 (0)2-9634 7777

AZ - Azerbaijan, Baku Tel: +994 50 2233 458 parker.azerbaijan@parker.com

**BE/LU – Belgium,** Nivelles Tel: +32 (0)67 280 900 parker.belgium@parker.com

BR – Brazil, Cachoeirinha RS Tel: +55 51 3470 9144

BY - Belarus, Minsk Tel: +375 17 209 9399 parker.belarus@parker.com

CA - Canada, Milton, Ontario Tel: +1 905 693 3000

CH - Switzerland, Etoy Tel: +41 (0) 21 821 02 30 parker.switzerland@parker.com

CN - China, Shanghai Tel: +86 21 5031 2525

CZ - Czech Republic. Klecanv Tel: +420 284 083 111 parker.czechrepublic@parker.com

**DE – Germany,** Kaarst Tel: +49 (0)2131 4016 0 parker.germany@parker.com

DK - Denmark, Ballerup Tel: +45 43 56 04 00 parker.denmark@parker.com

ES – Spain, Madrid Tel: +34 902 33 00 01 parker.spain@parker.com

FI - Finland, Vantaa Tel: +358 (0)20 753 2500 parker.finland@parker.com

FR – France, Contamine s/Arve Tel: +33 (0)4 50 25 80 25 parker.france@parker.com

© 2008 Parker Hannifin Corporation. All rights reserved



**GR – Greece,** Athens Tel: +30 210 933 6450 parker.greece@parker.com

HK – Hong Kong Tel: +852 2428 8008

HU - Hungary, Budapest Tel: +36 1 220 4155 parker.hungary@parker.com

IE - Ireland, Dublin Tel: +353 (0)1 466 6370 parker.ireland@parker.com

IN - India, Mumbai Tel: +91 22 6513 7081-85

IT - Italy, Corsico (MI) Tel: +39 02 45 19 21 parker.italy@parker.com

JP – Japan, Tokyo

Tel: +(81) 3 6408 3901 KR - South Korea. Seoul Tel: +82 2 559 0400

KZ - Kazakhstan, Almaty Tel: +7 7272 505 800 parker.easteurope@parker.com

LV - Latvia, Riga Tel: +371 6 745 2601 parker.latvia@parker.com

MX – Mexico, Apodaca Tel: +52 81 8156 6000

MY – Malaysia, Subang Jaya Tel: +60 3 5638 1476

NL - The Netherlands. Oldenzaal Tel: +31 (0)541 585 000 parker.nl@parker.com

NO - Norway, Stavanger Tel: +47 (0)51 826 300 parker.norway@parker.com

NZ - New Zealand, Mt Wellington Tel: +64 9 574 1744

PL – Poland, Warsaw Tel: +48 (0)22 573 24 00 parker.poland@parker.com

PT - Portugal, Leca da Palmeira Tel: +351 22 999 7360 parker.portugal@parker.com

RO - Romania, Bucharest Tel: +40 21 252 1382 parker.romania@parker.com RU - Russia, Moscow Tel: +7 495 645-2156 parker.russia@parker.com

SE - Sweden, Spånga Tel: +46 (0)8 59 79 50 00 parker.sweden@parker.com

SG – Singapore Tel: +65 6887 6300

SK - Slovakia, Banská Bystrica Tel: +421 484 162 252 parker.slovakia@parker.com

SL - Slovenia, Novo Mesto Tel: +386 7 337 6650 parker.slovenia@parker.com

TH - Thailand, Bangkok Tel: +662 717 8140

TR - Turkey, Istanbul Tel: +90 216 4997081 parker.turkey@parker.com

TW - Taiwan, Taipei Tel: +886 2 2298 8987

UA - Ukraine, Kiev Tel +380 44 494 2731 parker.ukraine@parker.com

UK – United Kingdom, Barnstaple Tel: +44 (0)1271 31 31 31 parker.uk@parker.com

US – USA, Cleveland Tel: +1 216 896 3000

VE - Venezuela, Caracas Tel: +58 212 238 5422

ZA - South Africa. Kempton Park Tel: +27 (0)11 961 0700 parker.southafrica@parker.com

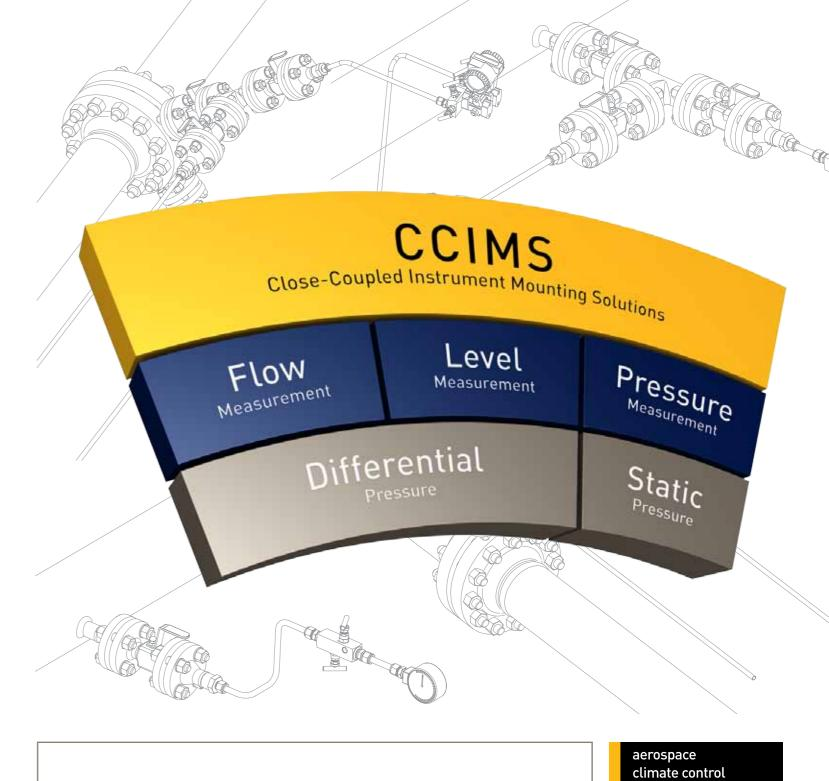
European Product Information Centre

Free phone: 00 800 27 27 5374

(fromAT,BE,CH,CZ,DE,EE,ES,FI,FR,IE,IT,PT,SE, SK. UK)

**Parker Hannifin Corporation** Instrumentation Products Division 1005 A Cleaner Way Huntsville, AL 35805 Tel.: +1 (256) 881-2040 Fax: +1 (256) 881-5072 www.parker.com/ipdus

Catalogue: CCIMS-PROMO



## CCIMS<sup>®</sup> Close-Coupled **Instrument Mounting Solutions**



Instrumentation Products Division Riverside Road. Pottington Business Park, Barnstaple, Devon, EX31 1NP United Kingdom Tel.: +44 (0) 1271 31 31 31 Fax: +44 (0) 1271 37 36 36 www.parker.com/ipd

Parker Hannifin Ltd.

electromechanical filtration fluid & gas handling hydraulics pneumatics ocess control sealing & shielding

ENGINEERING YOUR SUCCESS.


# Smarter instrument mounting solutions using close-coupled techniques

Innovations in the design of primary isolation valves and manifolds for mounting pressure instrumentation can deliver enormous advantages to both instrument and piping engineers, ranging from significantly enhanced measurement accuracy, to simpler installation and reduced maintenance.

The Instrumentation Products Division of Parker Hannifin has created a comprehensive range of manifold mounting solutions for the main types of pressure instrumentation, employing close-coupling techniques which eliminate impulse lines and connections to improve overall instrument performance and

What is close-coupling? There is no formal definition for close-coupling, but it has come to mean any instrument mounting system that enables a user to connect an instrument directly on to the process line, and primary isolation valve.

The overriding objective of this is to optimise the accuracy of measurement, by eliminating the long runs of tubing, and bends and joints between process pipe and instrument that can cause pressure drops, and gauge/ impulse line errors.



# **Faster** installation and maintenance

Transmitter 'hook-ups' are often configured individually for each application, and can be large, heavy and difficult to install. By replacing such arrangements with purpose-designed closecoupled manifold/mounting solutions, users are able to optimise accuracy and reap a whole range of additional benefits - see Value proposition opposite.

Value proposition

#### **SMARTER**

### FASTER

#### SAFER

· Elimination of threaded connections

### CLEANER

- Simpler design with less components and less leak paths • No risk of impulse lines blocking, as impulse lines are eliminated • Pre engineered compact design eliminates the need for impulse line field design

#### A broad product range

Parker has developed a comprehensive range of close-coupled manifolds for static pressure instrumentation, and differential pressure systems for measuring flow or level. Although every product is available with NPT threaded connections, Parker additionally offers each manifold with 'A-LOK®' compression-assembly end connections, to eliminate threads and any need for thread sealants - which can be a common cause of leakage in the field.

#### The CCIMS<sup>®</sup> range is described in the following pages and includes:



1. CCIMS<sup>®</sup> Flow Measurement Provides a highly-integrated solution for differential pressure flow measurement applications on orifice plate, venturis and carrier primary elements.

#### Associated products include:



4. CCIMS<sup>®</sup> Flanged to A-LOK<sup>®</sup> Connector A.N.S.I flange connections can be connected to tubng systems with an integrally forged one piece adpter



5. Ultra Low Emissions All close-coupled solutions can be supplied with Ultra Low Emmisions valve technology to meet with the ISO specification 15848, to comply with leakage rates 'A' or 'B'

- · Increased transmitter accuracy and repeatability by eliminating impulse lines · Reduced size and weight, less stress on the process pipework • Easy winterisation, no heat traced impulse lines to power up or freeze
- Installation, and the option of transmitter assembly and testing · Reduced maintenance, and higher instrument up time



2. CCIMS® Monoflange **Static Pressure Measurement** Provides an integrated doubleblock-and-bleed manifold assembly, to directly mount flanged or threaded pressures transmitters




3. CCIMS<sup>®</sup> Level-flange Level Measurement An integrated double blockand-bleed manifold assembly for differential pressure level measurement applications.



6. CCIMS® Enclosure System Close-coupled solutions are much simpler to winterise, enclose and heat trace. This avoids the use of expensive insulated tubing bundles.

## **Close-coupled product range**





CCIMS® Flow Measurement is a breakthrough solution for direct-mounting differential pressure transmitters to orifice carriers and flanges in a close-coupled installation

CCIMS® combines an instrument manifold and a piping isolation valve interface giving a simplified modular means of connecting instruments.

### The CCIMS<sup>®</sup> Flow Measurement assembley comprises of:

- Only 5 connections
- Straight through flow path
- Unique 'PhasFit' interlocked

#### Reduced:

- Installation labour time/cost up to 75%
- Installation problems
- Plant down time, when calibrating instrument
- Problems from impulse lines (no leakage or blocking)
- Potential leak paths up to 85%
- Cost of ownership

### Improved:

- · Safety
- Measurement accuracy
- Connection interface
- · Easy interlock system
- Orifice mounting system
- · Patented PEEK seal system maintains 100% leak tight seal for up to 10,000 psi (689 bar) use
- Available with Primary (Isolation) module or Secondary (Instrument) module (3 or 5 valve)

CCIMS® Monoflange is a breakthrough solution for directmounting static pressure transmitters in a close-coupled installation.

The close-coupled monoflange combines an instrument manifold integrally into a piping isolation monoflange giving a simplified modular means of connecting instruments.

#### The CCIMS<sup>®</sup> Monoflange assembley comprises of:

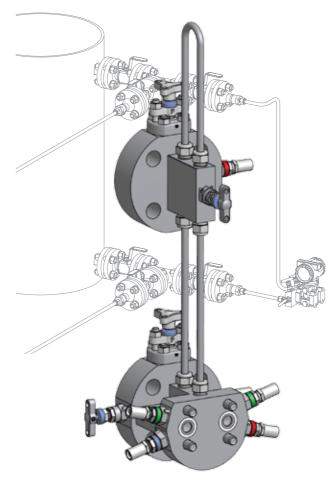
- Only 2 connections
- Reduced length flow path

#### **Reduced:**

- Installation labour time/cost up to 85%
- Installation problems
- Plant down time, when calibrating instrument
- Problems from impulse lines (no leakage or blocking)
- Potential leak paths up to 85%
- Cost of ownership

#### Improved:

- Safety
- Measurement accuracy
- Connection interface
- Up to 10,000 psi (689 bar) use



### **Other associated products CCIMS®** Flanged Connector



One piece integral connectors allow the user to switch from piping flange standards to instrument compression with minimal cost and added safety. This solution also eliminates the need for additional connectors. Outlet connectors are preferable with A-LOK® compression fittings. The use of A-LOK<sup>®</sup> or inverted A-LOK<sup>®</sup> removes a potential leak path and reduces assembly and maintenance time, compared to an NPT





**CCIMS® Enclosure System** The CCIMS® Enclosure System can be supplied fully populated, with manifolds, tubing and electrical heating systems to provide protection for the most demanding site conditions and process applications. Parker will supply completed enclosure solutions to provide frost protection right through to elevated temperature maintenance.

CCIMS<sup>®</sup> Level-flange is a breakthrough solution for direct-mounting differential pressure transmitters in a close-coupled liquid level installation.

The CCIMS<sup>®</sup> Level-flange combines an instrument manifold integrally in to a piping isolation monoflange giving a simplified modular means of connecting instruments. The CCIMS® Level-flange is mounted at the bottom of the tank (or wet leg), and allows the differential pressure transmitter to be directly mounted to the monoflange, and connects the high pressure connection. The low pressure (or dry leg) is connected to a monoflange, which then is connected with a balance line to the CCIMS® Level-flange.

#### The CCIMS® Level-flange assembley comprises of:

- Only 4 connections
- Shorter length flow path

#### **Reduced:**

- Installation labour time/cost up to 85%
- Installation problems
- Plant down time, when calibrating instrument
- Problems from impulse lines (no leakage or blocking)
- Potential leak paths up to 85%
- Cost of ownership

#### Improved:

- · Safety
- Measurement accuracy
- Connection interface

#### **Ultra Low Emissions**

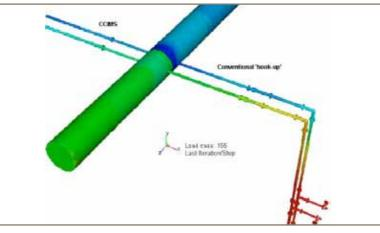
connection.

We can now offer the complete CCIMS<sup>®</sup> range with our latest valve technology to meet either class 'A' or class 'B' levels of the ISO 15848 standard for Ultra Low Emissions, as required. This new valve technology helps us provide process instrument interfaces of outstanding integrity to help processing organisations dramatically enhance their LDAR (leak detection and repair) programmes.


## **Faster process measurement**

'Hook-ups' for pressure transmitters often involve the custom configuration of complex arrangements of tubing, with multiple connections and valves.

Measurement errors can be introduced as a result of long length impulse lines. These errors are frequently compounded by the use of different tube, fitting and valve components whose diameters may vary throughout an instrument installation. Inaccuracies can distort the pressure impulse signal, causing errors of up to 15% (on flow measurements).



Computer simulation of pressure variation for a close-coupled differential pressure transmitter installation (left hand branch) and a conventional 'hook-up' (right) - illustrating the pressure changes that can occur because of the length, bends, and any variation in bore caused by the different components used (valves, manifolds, straight joints, elbow joints, etc).



Traditional 'hook-up' for a differential pressure transmitter

This traditional solution uses two sets of valve assemblies to create the double block and bleed valves, which are connected with impulse lines and connectors to the instrument manifold. It involves numerous discrete components, with all the associated costs and assembly time, and introduces bends that cause attenuation and turbulence that can affect measurement accuracy. If not carefully specified, other measurement accuracy problems can arise from differences in bore diameters of the various components, and unequal lengths of tubing.

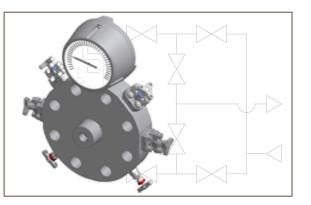


The close-coupled alternative

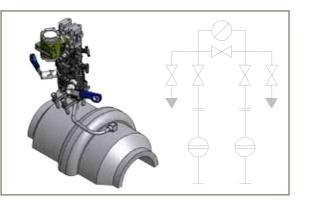
- Short and straight flow path to instrument from the process, increases transmitter accuracy.
- Integration of the manifold in to double block and bleed valve, eliminates numerous leak paths.
- No hook-up drawings or Bill of Materials are required to create an instrument hook-up.
- Assembly takes only minutes compared to hours with a conventional impulse line system.
- Low maintenance system, which is very easy to maintain if required.
- Smaller and lighter assembly placing much less stress on the pipework.

# **Smarter close-coupled solutions**


Parker's close-coupled solutions conform to the IPPC directive, so you can be sure that by reducing potential leak paths, your process is cleaner as well as safer, making the Parker offering an environmentally friendly choice.



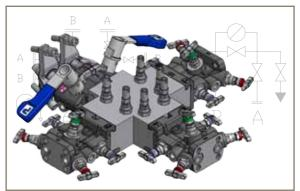
High pressure single point pressure measurement installation is designed for two instruments with independent double block and bleed functionality. The CCIMS<sup>®</sup> Monoflange option will reduce weight, save space and lower cost of installation and ownership.




Compact solution for instrument attachment to Venturi flow meter. Improves accuracy of measurement, therefore lowers the cost of ownership.



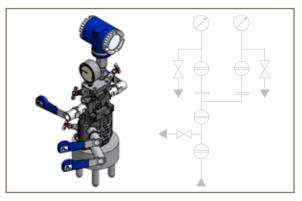
Close-coupled solution of multiple instruments to single point installation where winterisation is required.



The fiscal metering application is for single point installation for three flow transmitters. This smart solution will significantly reduce the cost of installation and ownership whilst also reducing weight, saving space and giving greater accuracy readings.



Single point installation for the combine measurement of flow and absolute pressure, gives greater accuracy, reduces weight, space, cost of installation and ownership.



High pressure critical service installation on viscous fluid where large bore and short impulse lines are required