## Needle Valves Mini, Soft Tip



# 150 SERIES


- Compact size valve built for maximum durability and robust performance in the toughest applications
- 100% helium leak tested to 1 x 10<sup>-4</sup> ml/s for guaranteed performance and reliability
- Soft tip valves feature a patented Delrin<sup>®</sup> non-rotating soft tip stem, and a back-up metal-to-metal seal (U.S. Patent 6,820,857)
- Maximum pressure of 6,000 psi
- Available in zinc-nickel plated steel, electropolished stainless steel, and brass
- FKM o-ring seal and PTFE back-up ring below the stem threads to protect from corrosion and galling; PTFE packing optional
- All stems are 316 stainless steel
- · All stem threads are rolled for strength and ease of operation
- Patented body-to-bonnet, metal-to-metal seal is designed to significantly increase the pressure range of the valve (U.S. Patent 7,758,014)

|                  | SPECIFICATIONS  |  |  |
|------------------|---|--|--|
| Materials        | Zinc-nickel plated steel, electropolished 316 stainless steel, 360 brass  |  |  |
| Connections      | 1/8" NPT, 1/4" NPT, 7/16"-20 UNF-2B, 9/16"-18 UNF-2B<br>Male-male, Male-female, Female-female, in-line<br>and angled configurations |  |  |
| Pressure rating  | 6,000 psi @ 200 °F  |  |  |
| Orifice size     | 0.172"  |  |  |
| Flow coefficient | C <sub>v</sub> 0.42   |  |  |
| Stem seal & type | All 316 stainless steel stems with FKM o-ring<br>and PTFE back-up ring below the threads,<br>PTFE packing optional                  |  |  |
| Options          | Panel mountings, o-ring materials, handles, packings, regulating stem and stem tips   |  |  |
| Weight           | Approximately 0.5 lb.   |  |  |

| ORDERING INFORMATION |      |                               |      |                               |      |   |
|----------------------|------|-------------------------------|------|-------------------------------|------|---|
| SERIES               | 1    | 150 Series, soft tip          |      |                               |      |   |
| CONNECTION SIZES     | 51   | 1/8" NPT                      | 92   | 7/16"- 20 UNF-2B*             |      |   |
|                      | 52   | 1/4" NPT                      | 93   | 9/16"- 18 UNF-2B*             |      |   |
| VALVE TYPES          | MMB  | Male-Male, Brass              | MFC  | Male-Female, Steel            | MFS  | Male-Female, Stainless Steel            |
|                      | MFB  | Male-Female, Brass            | EMFC | Extended Male-Female, Steel   | EMFS | Extended Male-Female, Stainless Steel   |
|                      | FFB  | Female-Female, Brass          | FFC  | Female-Female, Steel          | FFS  | Female-Female, Stainless Steel          |
|                      | EFFB | Extended Female-Female, Brass | EFFC | Extended Female-Female, Steel | EFFS | Extended Female-Female, Stainless Steel |
|                      | MMAB | Male-Male Angle, Brass        | MMAC | Male-Male Angle, Steel        | MMAS | Male-Male Angle, Stainless Steel        |
|                      | MFAB | Male-Female Angle, Brass      | MFAC | Male-Female Angle, Steel      | MFAS | Male-Female Angle, Stainless Steel      |
|                      | FFAB | Female-Female Angle, Brass    | FFAC | Female-Female Angle, Steel    | FFAS | Female-Female Angle, Stainless Steel    |
|                      | MMC  | Male-Male, Steel              | MMS  | Male-Male, Stainless Steel    |      |   |

Please consult your local NOSHOK Distributor or NOSHOK, Inc. for availability and delivery information.

\* Available only on EFFB, EFFC and EFFS valve types.



To meet all of your specific application requirements, the following additional options are available for these needle valves. To order all or any of these options, simply add them to the part number as shown in the diagram below.

### NOTE 1: The example shown includes ALL possible additional options. Please include ONLY the options required for your application when building your part number. (EXAMPLE: 152-MFC-HL3)

NOTE 2: When a packing option is selected, an o-ring option is NOT available.

| ORDERING INFORMATION - ADDITIONAL OPTIONS |     |                     |     |                                   |     |                 |
|---|-----|---------------------|-----|-----------------------------------|-----|-----------------|
| PACKING                                   | P1  | PTFE                |     |                                   |     |                 |
| STEM TIPS                                 | Т3  | PCTFE               | T10 | Regulating Delrin®                | T12 | Regulating PEEK |
|   | T4  | PEEK                | T11 | Regulating PCTFE                  |     |                 |
| O-RINGS*                                  | EM1 | EPDM                | KZ1 | FFKM (Kalrez® 3018 or equivalent) | NB1 | NBR             |
| PANEL MOUNTINGS                           | PM1 | Panel mount (1 nut) | PM2 | Panel mount (2 nuts)              |     |                 |
| HANDLE                                    | HL3 | 1" Round knurled    |     |                                   |     |                 |

Please consult your local NOSHOK Distributor or NOSHOK, Inc. for availability and delivery information.

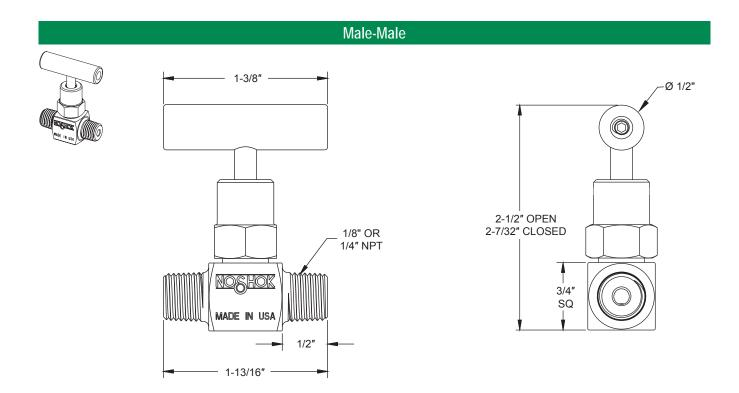
\* Other o-ring materials available on request.

Please note that the standard o-ring in all the NOSHOK mini valves is FKM and the standard handles are brass round knurled handles (HL3), steel 1-3/8" mini "T" handles (HL7), and 316SS 1-3/8" mini "T" handles (HL7).

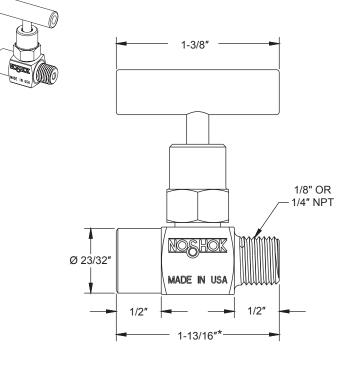
The handle material will always match the material of the valve, unless otherwise specified. For example, the round knurled (HL3) on a 152-FFB will be brass. When only the standard configuration is needed, no additional designations are necessary. Please consult the factory for special application requests.

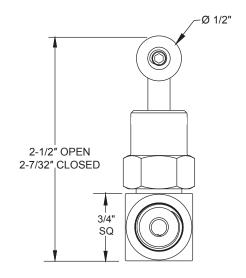
| EXAMPLE with Additional Option | S                      | 152 – FFC – P1 – T3 – PM2 – HL3 |
|--------------------------------|------------------------|---------------------------------|
|                                |                        |                                 |
| Series                         | 150 soft tip _         |                                 |
| Connection size                | 1/4" NPT _             |                                 |
| Valve type                     | Female-female, steel . |                                 |
| Packing                        | PTFE .                 |                                 |
| Stem tip                       |                        |                                 |
| Panel mount                    |                        |                                 |
| Handle                         |                        |                                 |

## Needle Valves Dimensions



#### Male-Female




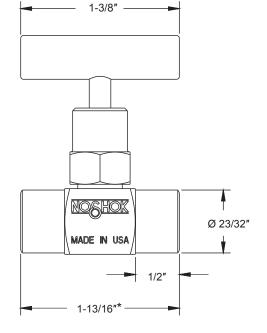


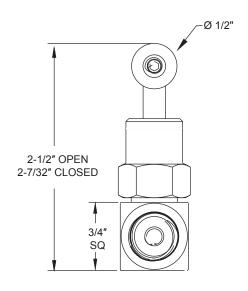
\*Dimension on extended version is 2-1/4"



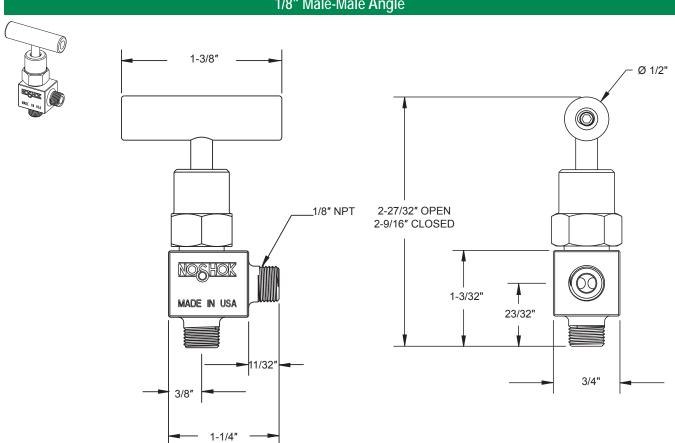
Female-Female





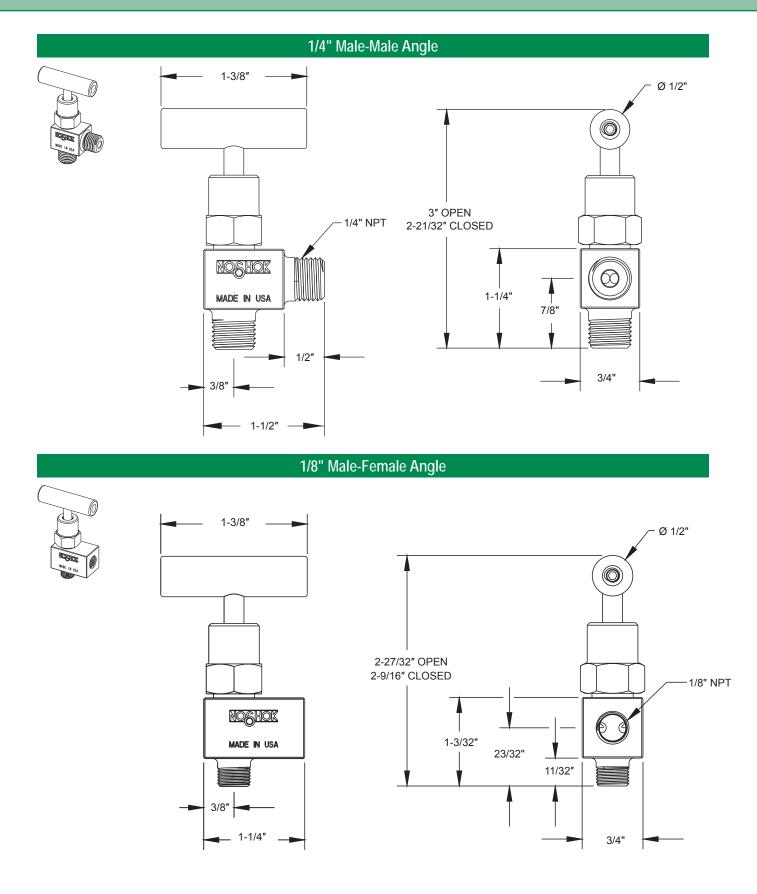


\*Dimension on extended version is 2-1/4"

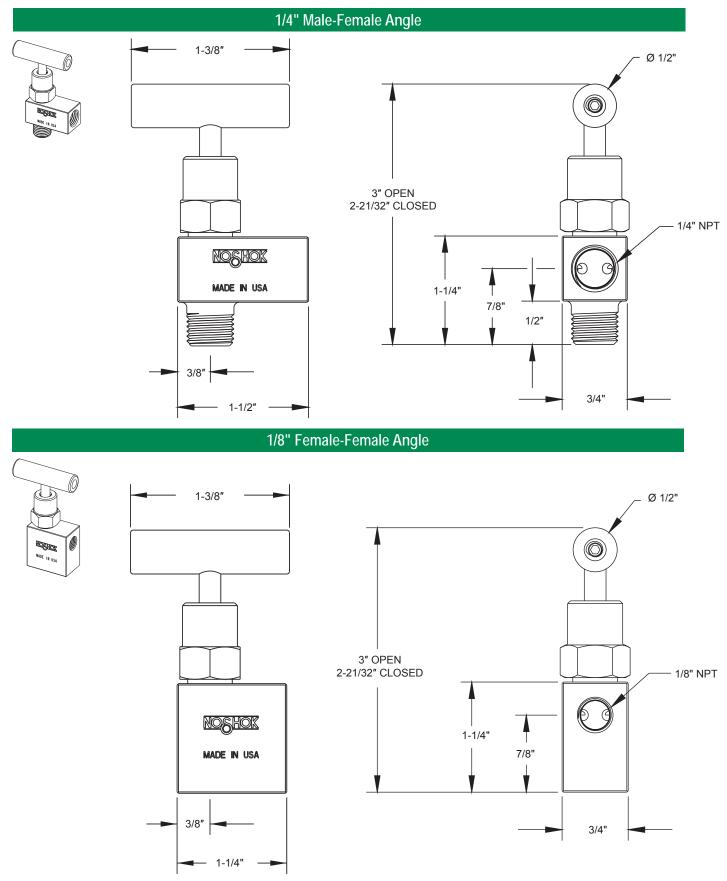


#### 1/8" Male-Male Angle

## Needle Valves Dimensions

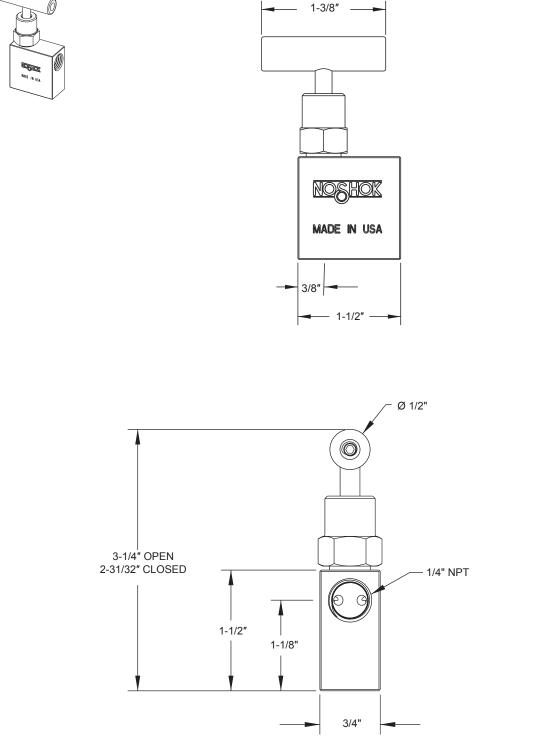






## Needle Valves Dimensions



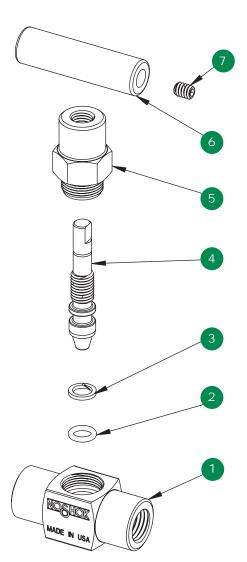


For panel mount, packing, & stem tip dimensions, see pgs. 64-67.

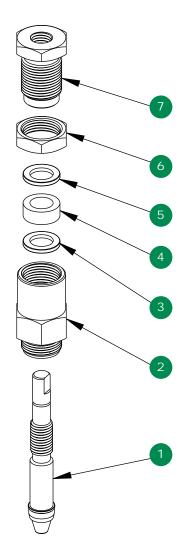


#### Mini, Soft Tip

**Option With Packing** 







Soft tip packing stem
Mini valve packing bonnet
Packing washer
Packing
Packing washer
Jam nut

- 7 Packing adjustment screw