



Temperature Monitor

with one high / low alarm output



Hot and sandv deserts

plication examples: Extreme cold weather regions

The F-Series is your first and safest choice for field mount indicators in safe and hazardous area applications. Especially in harsh weather conditions like rain, snow, salty atmospheres and temperatures between -40°C up to +80°C (-40°F up to 176°F).

Advantages

- Robust aluminum or stainless steel 316L field enclosure (IP67 / NEMA Type4X). It is so rugged, a truck can even stand on it!
- Intrinsically Safe available ATEX, IECEx, FM and CSA approval for gas and dust applications.
- Programming can be done by your own crew, with the sensible menu-driven structure, saving cost and irritation. Know one, know them all!
- Very diverse mounting possibilities: walls, pipes, panels or directly onto outdoor sensors!

Features

- Displays actual temperature and alarm values.
- Two alarm values can be entered: low and high temperature alarm.

Red flashing LED backlight in case of a temperature alarm.

- Large 17mm (0.67") digits.
- Red flashing LED backlight in case of a temperature alarm.
- Selectable on-screen engineering units: °C °F K.
- Temperature input signals: PT100 2, 3 or 4 wire and (0)4 - 20mA.
- One free configurable alarm output.
- Loop or battery powered, 8 30V DC or 115 230V AC power supply.
- Sensor supply 8.2 / 12 / 24V DC.
- Auto backup of all settings.
- Explosion/flame proof available, according ATEX/IECEx.



Introduction

The F043 is a versatile temperature indicator with continuous temperature monitoring feature. It offers the facility to set one low temperature and one high temperature alarm value. If desired, an ignore function can be set up to allow for an incorrect temperature for a certain period of time. A wide selection of options further enhances the capabilities of this model, including Intrinsic Safety.

Display

The display has very large 26mm (1") digits which displays the temperature and measuring unit. As the F040 has been designed for field mounted applications, a smart display update function has been incorporated: related to the lower ambient temperature, the update frequency of the LCD is tuned automatically to achieve a readable display even at -40°C / -40°F.

Configuration

All configuration settings are accessed via a simple operator menu which can be password protected. Each setting is clearly indicated with an alphanumerical description, which avoids confusing abbreviations. All settings are safely stored in EEPROM memory in the event of sudden power failure.

Hazardous areas

For hazardous area applications, this model is ATEX, IECEx, FM and CSA certified as Intrinsically Safe for gas and dust applications, with an allowed ambient temperature of -40°C to +70°C (-40°F to +158°F). A flame proof Ex d enclosure with ATEX/IECEx certification is also available.



Alarm output

One alarm output is available to transmit the temperature alarm. It can be set to switched for a low, high or both alarms! The output signal can be a passive NPN, active PNP or an isolated electromechanical relay.

Backlight

The white backlight in combination with the F043 offers a unique feature: in case of a temperature alarm, the backlight can be set to be red or flashing red. The intensity can be adjusted from the keyboard. The display is a transflective type, which means that a high contrast reading is guaranteed in full sunlight as well as during the night. This backlight option is also available Intrinsically Safe.



All info at a glance



Easy to install



Easy to program



Know one know them all!



Reliable

User-friendly



Overview application F043

The F-Series is your first and safest choice for field mount indicators in safe and hazardous area applications. Especially in harsh weather conditions like rain, snow, salty atmospheres and temperatures between -40°C up to +80°C (-40°F up to 176°F). For applications where continous temperature measurement and monitoring is important. Alternative basic model: F040 or more advanced F190 or the D-Series DIN panel mount indicators.



Temperature input

Signal input

The F043 accepts (0)4 - 20mA input signals from any type of temperature measurement device. Also a two, three or four wire PT100 sensor can be used.

Power requirements

Several power supply options are available to power the F043 and sensor. A battery powered version with a long life lithium battery which will last up to five years. A 4 - 20mA input loop powered version is available as well. A real sensor supply is offered with the 24V AC/DC or 115 - 230V AC power requirement options.





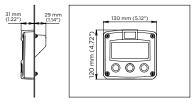
Enclosures


Cable entries

Various types of enclosures can be selected, all ATEX and IECEx approved. The F043 is supplied in an GRP panel mount enclosure as standard, which can be converted to an IP67 / NEMA Type4X GRP field mount enclosure by the addition of a back case. Most popular is our robust aluminum field mount enclosure which is also available with an extended backcover with undrilled preparation for direct meter mounting at the back side. It is so rugged, even a truck can stand on it! For the most challenging environments we have a durable high grade Stainless steel 316L enclosure. All enclosures have a IP67 / NEMA Type4X rating and EU or U.S. cable gland entry threads available.

Dimensions enclosures

Aluminum & GRP panel mount enclosure

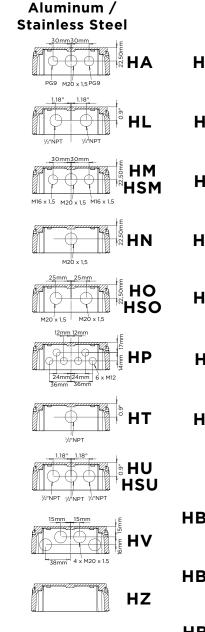


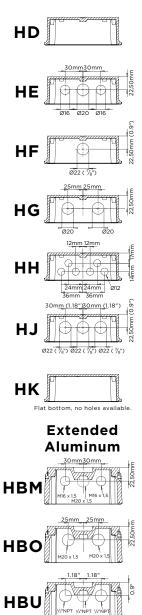


HB & HC enclosures

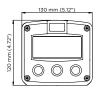
panel cut-out

GRP



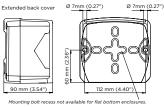


Aluminum, GRP & Stainless steel 316L field mount enclosures

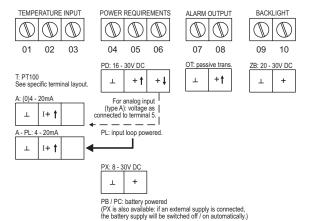




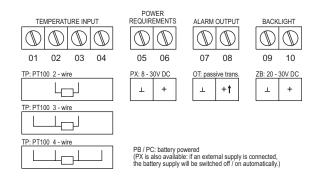




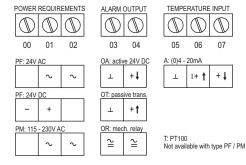
Terminal connections analog input Power requirement PB/PC - PD - PL - PX



Terminal connections PT100 input Power requirement PB/PC - PX

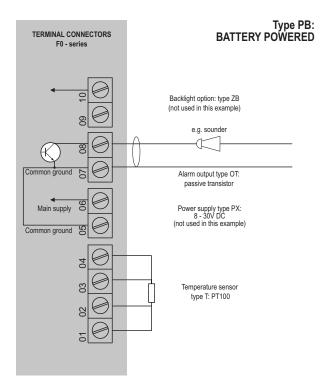


Terminal connections analog Power requirement PF - PM

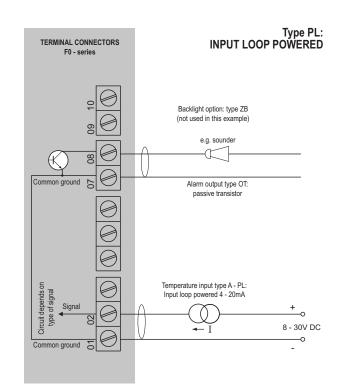




Configuration example F043-T-OT-PB-(PX)-XX-(ZB)



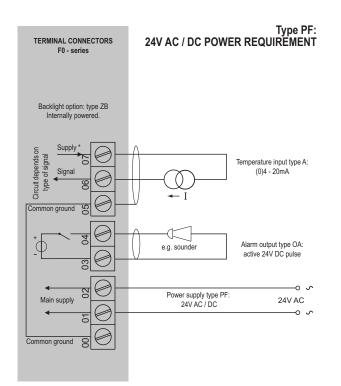
Configuration example F043-A-OT-PL-XX-ZB



Sensor supply: sensor is externally powered.

Sensor supply: not available.

Configuration example F043-A-OA-PD-XX-ZB

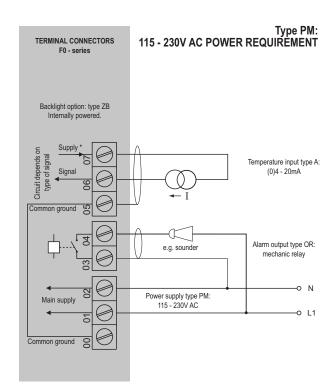


* Sensor supply voltage: Terminal 7: 8.2 / 12 / 24V DC.

Please note:

Power supply type PF is not available for temperature sensor type T - PT100.

Configuration example F043-A-OR-PM-XX-ZB



* Sensor supply voltage: Terminal 7: 8.2 / 12 / 24V DC.

Please note: Power supply type PM is not available for temperature sensor type T - PT100.

Hazardous area applications

The F043-XI has been certified according to ATEX and IECEx by DEKRA and according CSA c-us and FM for use in Intrinsically Safe applications with an ambient temperature of -40°C to +70°C (-40°F to +158°F). For equipment category 1 D (EPL Da), -40°C to +50°C (-40°F to +122°F).

- The ATEX markings for gas and dust applications are: Gas: II 1 G Ex ia IIC T4 Ga. Dust: II 1 D Ex ia IIIC T₂₀₀ 100 °C Da.
- The IECEx markings for gas and dust applications are:
 - Gas: Ex ia IIC T4 Ga
 - Dust: Ex ia IIIC T₂₀₀ 100 °C Da.
- The CSA c-us markings are:

IS Class I/II/III, Division 1, Groups A to G T4. Class 1 Zone 0 AEx ia IIC T4 Ga. Ex ia IIC T4 Ga.

• The FM markings are:

IS, Class I, II, III, Division 1, Groups A to G T4. Class I. Zone O. AEx ia IIC T4

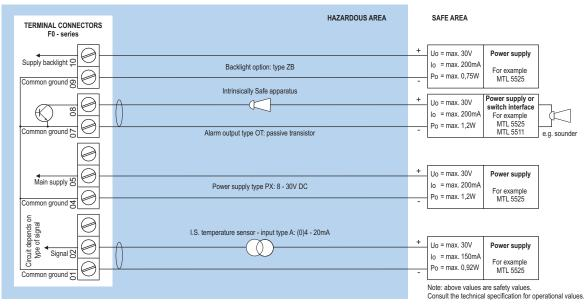
It is allowed to connect up to three I.S. power supplies to power the unit, sensor and backlight. Consult the certificate for the maximum input and output values of the circuits.

The F043-PD-XI offers the input voltage to power an analog sensor. An ATEX/IECEx approved flame proof Ex d enclosure is available as well. Please contact your supplier for further details.

Certificate of conformity KEMA 05ATEX1168 X • IECEx KEM 08.0006X • CSA 08 2059461



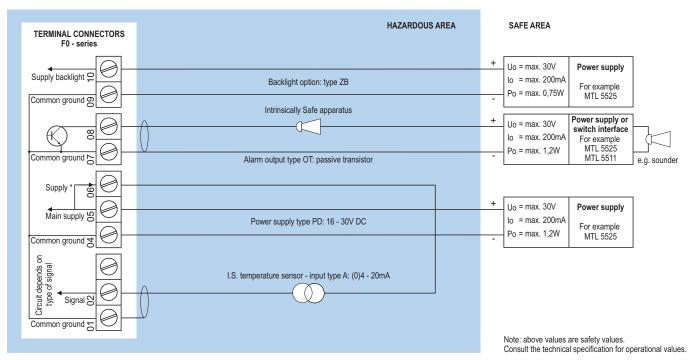
Configuration example IIA - IIB and IIC - F043-A-OT-PX-XI-ZB - Basic power requirement 8 - 30V DC



* Sensor supply voltage for analog temperature sensor type A: not available in this example. Please note: type PX may be used in combination with the battery (type PC). PX will power the unit; the battery will be disabled automatically till power is disconnected.

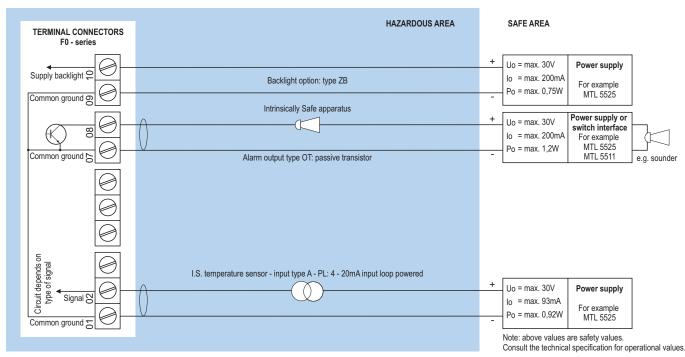


Configuration example IIA - IIB and IIC - F043-A-OT-PD-XI-ZB - Power requirement 16 - 30V DC



* Sensor supply voltage for analog temperature sensor type A: Terminal 6: as input voltage terminal 5 (internally linked). Please note: type PD may be used in combination with the battery (type PC). PD will power the unit; the battery will be disabled automatically till power is disconnected.

Configuration example IIA - IIB and IIC - F043-A-OT-PL-XI-ZB - Input loop powered



Sensor supply is not available: unit is input loop powered (type PL).

Please note: type PL may be used in combination with the battery (type PC). PL will power the unit; the battery will be disabled automatically till power is disconnected.



Technical specifications F043

Display

| High intensity reflective numeric and |
|---|
| alphanumeric LCD, UV-resistant. |
| 90 x 40mm (3.5" x 1.6"). |
| Seven 17mm (0.67") and eleven 8mm (0.31") |
| digits. Various symbols and measuring units. |
| User definable: fast, 1sec , 3sec, 15sec, 30sec, off. |
| Transflective LCD with white LED-backlight. Red |
| (flashing) backlight during alarm conditions. |
| Intensitiy and alarm response selected trough |
| the keyboard. Good readings in full sunlight and |
| darkness. Also available Intrinsically Safe. |
| |

Ambient temperature

| Safe areas | -40°C to +80°C (-40°F to +176°F). |
|-------------|-----------------------------------|
| EPL Ga / 1G | -40°C to +70°C (-40°F to +158°F). |
| EPL Da / 1D | -40°C to +50°C (-40°F to +122°F). |
| | max. dust layer thickness: 200mm. |
| EPL Db / 2D | -40°C to +70°C (-40°F to +158°F). |
| | max. dust layer thickness: 5mm. |

Power requirements

| Туре РВ | Long life Lithium battery - life-time depends |
|---------------|--|
| | upon settings and configuration - up to 5 years. |
| | (requires PD, PL or PX) |
| Туре РС | Intrinsically Safe long life lithium battery - |
| | life-time depends upon settings and |
| | configuration - up to 5 years. |
| | (requires XI and PD, PL or PX) |
| Type PD | 16 - 30V DC. power consumption max. 1W. |
| Type PF | 24V AC / DC ± 10%. Power consumption max. 15W. |
| Type PL | Input loop powered from sensor signal 4 - 20mA |
| | (type "A"). |
| Туре РМ | 115 - 230V AC ± 10%. Power consumption max. 15W. |
| Туре РХ | 8 - 30V DC. Power consumption max. 0.3W. |
| Type ZB | 20 - 30V DC ± 10%. Power consumption max. 1W. |
| | With type PF / PM: internally powered. |
| Note PB/PF/PM | Not available Intrinsically Safe. |
| Note PF/PM | The total consumption of the sensor, active |
| | output type OA and backlight type ZB may not |
| | exceed 400mA @ 24V DC. |
| Note PF/PM | PT100 is not available for type PF / PM. |
| Note XI | For Intrinsically Safe applications, consult the |
| | safety values in the certificate. |
| | |

Sensor excitation

| Type PB/PC/PX | Not available, just suitable for PT100 sensors. |
|---------------|--|
| Type PD | The sensor supply voltage will be according to |
| | power supply voltage (as connected to terminal 5). |
| Type PF / PM | 8.2 / 12 / 24V DC - max. 400mA @ 24V DC. |
| Note PF / PM | There is no sensor supply available for PT100 |
| | sensors. |

Terminal connections

| Туре | Removable plug-in terminal strip. Wire max. |
|------|---|
| | 1.5mm ² and 2.5mm ² . |

Data protection

| Туре | EEPROM backup of all settings. Data retention at |
|----------|---|
| | least 10 years. |
| Password | Configuration settings can be password protected. |

Directives & Standards

| EMC | Directive 2014/30/EU, FCC 47 CFR part 15. |
|--------------|---|
| Low voltage | Directive 2014/35/EU |
| RoHS | Directive 2011/65/EU |
| ATEX / IECEx | Directive 2014/34/EU, IEC 600079-0, |
| | IEC 60079-11. IP & NEMA EN 60529 & NEMA 250 |
| FM | FM Class No. 3600, FM Class No. 3610. |
| CSA | CSA 22.2 No. 157-92. |
| IP & NEMA | EN 60529 & NEMA 250. |
| | |

Intrinsically Safe (Type XI)

| ATEX | Gas: II 1 G Ex ia IIC T4 Ga. |
|------------|---|
| | Dust: II 1 D Ex ia IIIC T ₂₀₀ 100 °C Da. |
| IECEx | Gas: Ex ia IIC T4 Ga. |
| | Dust: Ex ia IIIC T ₂₀₀ 100 °C Da. |
| CSA c-us | IS Class I/II/III, Division 1, Groups A to G T4. |
| | Class 1 Zone 0 AEx ia IIC T4 Ga. |
| | Ex ia IIC T4 Ga. |
| FM | IS, Class I, II, III, Division 1, Groups A to G T4. |
| | Class I, Zone O, AEx ia IIC T4 |
| Ambient Ta | -40°C to +70°C (-40°F to +158°F). |
| | |

Explosion proof (Type XF)

| Weight | Appr. 15kg. |
|------------|--|
| | (11.8" x 9.9" x 7.9") L x H x D. |
| Type XF | Dimensions of enclosure: 300 x 250 x 200mm |
| Protection | IP66 |
| | Dust: II 2 D Ex tb IIIC T80°C. |
| ATEX/IECEx | Gas: II 2 G Ex db IIB+H2 T5 Gb. |



Technical specifications F043

Enclosure

| Window | Polycarbonate window. |
|--------------|--|
| Sealing | Silicone. |
| Control keys | Three industrial micro-switch keys. UV-resistant |
| | silicone keypad. |

Panel mount enclosures

| Dimensions | 130 x 120 x 60mm (5.12" x 4.72" x 2.36") - W x H x D. |
|---------------|---|
| Panel cut-out | 115 x 98mm (4.53" x 3.86") L x H. |
| Туре НВ | Die-cast aluminum panel mount enclosure IP65 / |
| | NEMA Type4X. |
| Weight | 600 gr. |
| Туре НС | GRP panel mount enclosure IP65 / NEMA |
| | Type4X, UV-resistant and flame retardant. |
| Weight | 450 gr. |
| Type HSB | Die-cast stainless steel 316L IP67/NEMA Type4X. |
| Weight | 1150gr. |

GRP wall / field mount enclosures

| General | GRP wall/field mount enclosure IP67 / NEMA |
|------------|---|
| | Type4X, UV-resistant and flame retardant. |
| Dimensions | 130 x 120 x 75mm (5.12" x 4.72" x 2.95") - W x H x D. |
| Weight | 600 gr. |
| Type HD | Cable entry: no holes. |
| Туре НЕ | Cable entry: 2 x Ø 16mm and 1 x Ø 20mm. |
| Type HF | Cable entry: 1 x Ø 22mm (⅔"). |
| Type HG | Cable entry: 2 x Ø 20mm. |
| Туре НН | Cable entry: 6 x Ø 12mm. |
| Type HJ | Cable entry: 3 x Ø 22mm (⁷ / ₈ "). |
| Туре НК | Flat bottom, cable entry: no holes. |
| | |

Aluminum wall / field mount enclosures

| General | Die-cast aluminum wall/field mount enclosure |
|-------------|---|
| | IP67 / NEMA Type4X with 2-component |
| | UV-resistant coating. |
| | Extended back cover available with undrilled |
| | preparation for direct meter mounting. |
| Dimensions | 130 x 120 x 75mm (5.12" x 4.72" x 2.95") - W x H x D. |
| | 130 x 120 x 90mm (5.12" x 4.72" x 3.54") - W x H x D. |
| Weight | 1100 gr. / extended enclosure: 1310 gr. |
| Туре НА | Cable entry: 2 x PG9 and 1 x M20. |
| Type HL | Cable entry: 2 x ½" NPT. |
| Type HM/HBM | Cable entry: 2 x M16 and 1 x M20. |
| Туре НМ | Cable entry: 1 x M20. |
| Type HO/HBO | Cable entry: 2 x M20. |
| Туре НР | Cable entry: 6 x M12. |
| Туре НТ | Cable entry: 1 x ½" NPT. |
| Type HU/HBU | Cable entry: $3 \times \frac{1}{2}$ " NPT. |
| Type HV | Cable entry: 4 x M20. |
| Type HZ | Cable entry: no holes. |
| | |

Stainless steel 316L wall / field mount enclosures

| General | Die-cast stainless steel 316L wall / field mount |
|------------|---|
| | enclosure with flat bottom. IP67 / NEMA |
| | Туре4Х. |
| Dimensions | 130 x 120 x 75mm (5.12" x 4.72" x 2.95") - W x H x D. |
| Weight | 2700 gr. |
| Type HSM | Cable entry: 2 x M16 + 1 x M20. |
| Type HSO | Cable entry: 2 x M20. |
| Type HSU | Cable entry: 3 x ½"NPT. |

| Accuracy | Resolution: 16 bit. Error < 0.01mA $/ \pm$ 0.05% FS. |
|--------------|--|
| | Low level cut-off programmable. |
| Туре А | (0)4 - 20mA. Analog input signal can be scaled |
| | to any desired range within 0 - 20mA. |
| Туре U | 0 - 10V DC. Contact factory. |
| Span | 0.0010 - 999,999 with variable decimal position |
| Offset | -999,999 / +999,999 units. |
| Voltage drop | Type A: max. 1V DC @ 20mA. |
| Voltage drop | Type A - PL (loop powered): max. 2.6V DC @ |
| | 20mA. |
| Update time | Four times per second. |
| Туре Т | 2, 3 or 4 wire PT100 (requires PB, PC or PX). |
| Update time | Once per second. |
| Range | -100°C to +200°C (-148°F to 392°F). |
| | Accuracy 0.1°C (0.2°F). |
| Option ZV | Range: -200°C to +800°C (-328°F to 1832°F). |
| | Accuracy 0.5°C (0.9°F). |
| Note A | For signal type A: external power to sensor is |
| | required; e.g. type PD. |

Signal output - Digital output

| | · _ · _ · · · · · · · · · _ / |
|----------|---|
| Function | User defined: low, high or both alarms output. |
| Туре ОА | One active 24V DC transistor output (PNP); |
| | load max. 400mA (requires PF or PM). |
| Type OR | One electro-mechanical relay output - isolated; |
| | max. switch power 230V AC (N.O.) - 0.5A |
| | (requires PF or PM). |
| Туре ОТ | One passive transistor output (NPN) - not |
| | isolated. Max. 50V DC - 300mA per output. |
| | |

Operator functions

| Displayed info | Actual temperature. |
|----------------|--|
| | Measuring unit. |
| | • High alarm value. |
| | • Alarm values can be set (or only displayed). |

Temperature

| - | |
|----------|--------------------|
| Digits | 6 digits. |
| Units | °C, °F or K. |
| Decimals | 0 - 1 - 2 or 3. |
| Note | Type T: 1 decimal. |
| | Type: 3 decimals. |

Alarm values

| Digits | 7 digits. |
|---------------|--|
| Units | According to selection for flow rate. |
| Decimals | According to selection for flow rate. |
| Time units | According to selection for flow rate. |
| Type of alarm | Low and high flow rate alarm. Includes alarm |
| | delay time and configurable alarm output. |



Ordering information F043

| | | Description |
|----------------|----------|---|
| Model | F043 | Temperature monitor with one high / low alarm output. |
| Input | Α | (0)4 - 20mA input. |
| Input | Т | PT100 input - requires PX. |
| | HB | Aluminum panel mount enclosure. |
| | нс | GRP panel mount enclosure. |
| | HSB | Stainless steel 316L panel mount enclosure. |
| | HD | GRP field mount - Cable entry: no holes. |
| | HE | GRP field mount - Cable entry: 2 x Ø 16mm & 1 x Ø 20mm. |
| | HF | GRP field mount - Cable entry: 1 x Ø 22mm (⁷ / ₈ "). |
| | HG | GRP field mount - Cable entry: 2 x Ø 20mm. |
| | HH | GRP field mount - Cable entry: 6 x Ø 12mm. |
| | HJ | GRP field mount - Cable entry: $3 \times \emptyset$ 22mm (%). |
| - | HK | GRP field mount, flat bottom - Cable entry: no holes. |
| - | HA | Aluminum field mount - Cable entry: 2 x PG9 + 1 x M20. |
| es | HL | Aluminum field mount - Cable entry: 2 x ½"NPT. |
| Enclosures | HM | Aluminum field mount - Cable entry: 2 x M16 + 1 x M20. |
| incle | HN | Aluminum field mount - Cable entry: 1 x M20. |
| ш | НО | Aluminum field mount - Cable entry: 2 x M20. |
| - | HP | Aluminum field mount - Cable entry: 6 x M12. |
| - | HT | Aluminum field mount - Cable entry: 1 x ½"NPT. |
| | HU | Aluminum field mount - Cable entry: 3 x ½"NPT. |
| | HV | Aluminum field mount - Cable entry: 4 x M20. |
| - | HZ | Aluminum field mount - Cable entry: no holes. |
| | HBM | Extended Alu. field/meter mount - Cable entry: 2 x M16 + 1 x M20. |
| - | НВО | Extended Alu. field/meter mount - Cable entry: 2 x M20. |
| - | HBU | Extended Alu. field/meter mount - Cable entry: 3 x ½"NPT. |
| - | HSM | Stainless steel 316L field mount - Cable entry: 2 x M16 + 1 x M20. |
| | HSO | Stainless steel 316L field mount - Cable entry: 2 x M20. |
| | HSU | Stainless steel 316L field mount - Cable entry: 3 x ¹ / ₂ "NPT. |
| ital out | AO | One active transistor output - requires XX and PF or PM. |
| Digit outp | OR | One mechnical relay output - requires XX and PF or PM. |
| | OT | One passive transistor output. |
| | PD | 16 - 30 V DC + sensor supply. |
| ver | PF | 24V AC/DC + sensor supply - requires XX. |
| Power | PL PM | Input loop powered from sensor signal type "A". 115 - 230V AC + sensor supply - requires XX. |
| - | PM | Basic power supply 8 - 30V DC. |
| | _ | Additional lithium battery powered (opt.) - requires XX and PD or PX. |
| Bat- tery | PB PC | Additional lithium battery powered (opt.) - Intrins. safe - requires XI and PD or PX. |
| | XI | Intrinsically safe, according ATEX, IECEx, CSA c-us and FM. |
| Hazar- dous | XF | Ex d enclosure - 3 keys according ATEX and IECEx. |
| Haz do | XX | Safe area only, according CE / UKCA. |
| | ZB | Backlight. |
| Options | ZB | PRTD-range -200°C / +800°C. |
| Opt | ZX | No options. |
| | | ext contains the standard configuration: F043-A-HC-OT-PX-XX-ZX. |

The **bold** marked text contains the standard configuration: F043-A-HC-OT-PX-XX-ZX.



E: displays@fluidwell.com www.fluidwell.com