Bourdon Tube Pressure Gauges Ultra High Purity (UHP) Series Type 230.15

WIKA Datasheet 230.15

Applications

- Semiconductor and electronic industry, medical industry, gene technology, biotechnology and pharmaceutical industries.
- Suitable for corrosive environments and gaseous or liquid media that will not obstruct the pressure system
- Where measurement of high purity gases is needed without contamination of the process media.

Special Features

- 316L SS wetted parts
- Electro-polished stainless steel case & face-seal connection
- Positive and compound pressure ranges to 5000 psi

Standard Features

Design ASME B40.100

Sizes 2" (50 mm) 1 ½" (40 mm)

Accuracy Class

2": ± 2/1/2% of span (ASME B40.100 Grade A) 1 ½": ± 3/2/3% of span (ASME B40.100 Grade B)

Ranges

Vacuum / compound to 30"Hg/0/300 psi Pressure from 15 psi up to 5000 psi or other equivalent units of pressure or vacuum

Working Pressure

Steady:3/4 full-scale valueFluctuating:2/3 full-scale valueShort time:full-scale value

Operating Temperature

Ambient: -40° F to $+140^{\circ}$ F (-40° C to $+60^{\circ}$ C) Medium: $+212^{\circ}$ F ($+100^{\circ}$ C) maximum

Temperature Error Additional error when temperature changes from reference

WIKA Datasheet 230.15 · 4/2019

temperature of 68°F (20°C) \pm 0.4% for every 18°F (10°C) rising or falling. Percentage of span.

Weather Protection

Weather resistant (NEMA 3 / IP 54)

Pressure Connection

Material: Face-seal nut 316 SS, Face-seal gland, 316L SS Position: Lower mount (LM) Center back mount (CBM) Type of Connection: Face-seal fixed male Swivel male or female Wetted Surface Finish: Ra < 0.25µm (Ra < 10µinch)-internal

Bourdon Tube

Material: 316L SS 30"Hg (vac) to 1,000 psi, C-type 1,500 to 5000 psi, helical type Helium leak tested 1 x 10⁻⁹ scc/sec (inboard)

Socket

Material: 316L SS $R_a < 0.5 \mu m (R_a < 20 \mu inch)$ - internal

(Standard Features continued on Page 2 of 6)

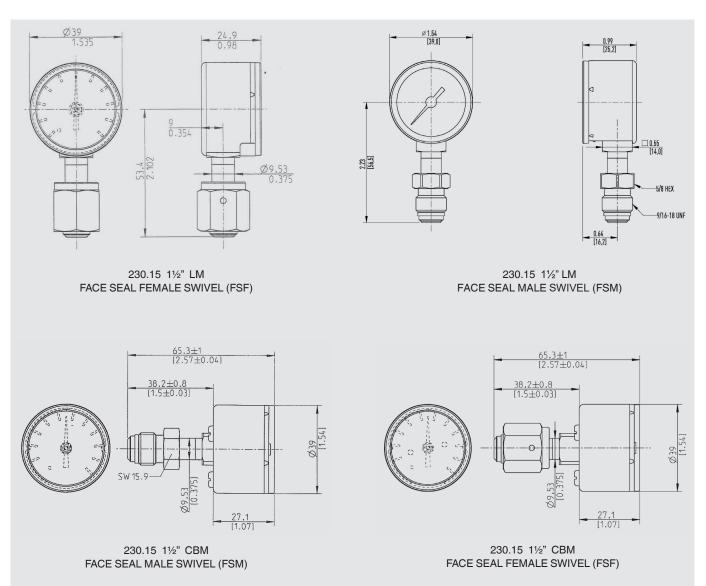




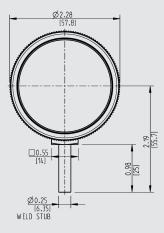
Movement Cleanliness UHP 'clean' for semiconductor gas applications Stainless steel - in accordance with SEMI/SEMATECH Dial Cleaned and packed in class 100/10 cleanroom White aluminum with stop pin and black lettering Packaged in two bags Purged with Nitrogen Pointer Protective cap over threaded connection Black aluminum Order Options (minimum order may apply) Case Inductive Pressure Switch (830.1E) 304 SS, electropolished Custom dial layout Dual pressure scales Optional materials for Male / Female face-seal Nuts - 304 SS Window Polycarbonate: twist-lock (2"); snap cap (11/2") 316 SS, Gall Resistant (Nitronic 60)

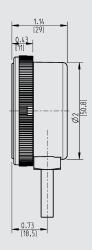
Dimensions

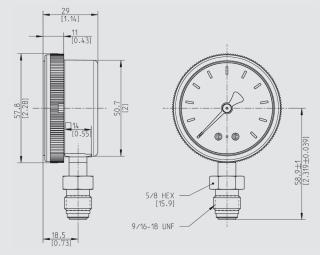
For pressure ranges greater than 250 bar (3,625 psi), the dimension of the face seal gland diameter changes from 9.53 mm (0.375 ") to 8.86 mm (0.349 ").



Dimensions

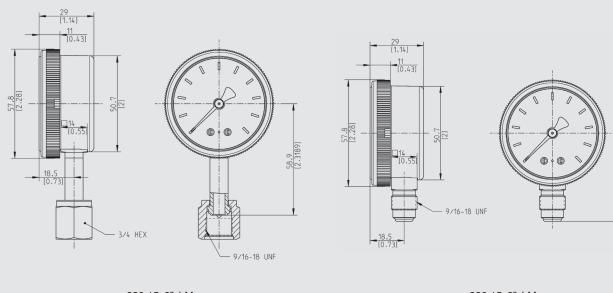






230.15 2" LM ¼" WELD STUB

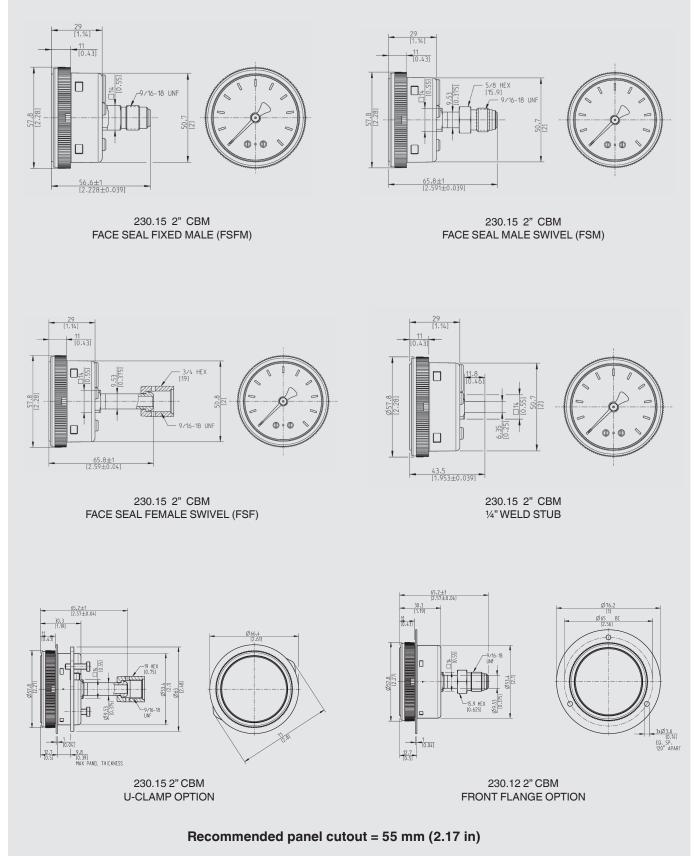
230.15 2" LM FACE SEAL MALE SWIVEL (FSM)



230.15 2" LM FACE SEAL FEMALE SWIVEL (FSF)

230.15 2" LM FACE SEAL FIXED MALE (FSFM) 47.8±1 [1.882±0.039]

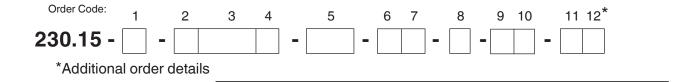
Dimensions



Case	304 SS, electropolished			
Wetted Material	316L SS, electropolished			
Window	Polycarbonate			
Dial	Aluminum, white with stop pin			
Pointer	Aluminum black			
Accuracy	2": +/- 2/1/2% of span (ASME B40.1 Grade A)			
	1 ½": +/- 3/2/3% of span (ASME B40.1 Grade B)			
Cleanliness	UHP 'clean' for semiconductor gas applications -			
Cleannicoo	in accordance with SEMI/SEMATECH			
Packaging	Double plastic bagged, nitrogen purged			

		Nominal Case Size
	6	1.5" (40 mm)
	7	2.0" (50 mm)
		Primary (Outer) Scale
	P	psi
	В	bar
	L	kPa
	E	MPa
	K	Kg/cm2
2	S	Special pressure range
		Pressure Range
		-30 inHg 0 psi
		o
		-30 inHg 30 psi
		-30 inHg 60 psi
		-30 inHg 100 psi
		-30 inHg 160 psi
		-30 inHg 200 psi
		-30 inHg 300 psi
		0 15 psi
		0 30 psi
		0 100 psi
		0 150 psi
		0 160 psi
		0 200 psi
		0 300 psi
		· · · · · · · · · · · · · · · · · · ·
		0 600 psi
		0 800 psi
		•
		0 1500 psi
		0 3000 psi
	G528	0 4000 psi
3	G534	0 5000 psi
	Z	Secondary (Inner) Scale without
	Z P	psi
	B	bar
	L	kPa
	E	MPa
	K	Kg/cm2
	?	Special scale
<u>⇒</u>	:	

Field No.	. Co	de Feature	
_			
		Process Connection	
	WH	1/4" Swivel Male Face Seal	(FSM)
	WI	1/4" Swivel Female Face Seal	(FSF)
	WG	1/4" Fixed Male Face Seal	(FSFM)
	VN	¼" Weld Stub	
	9F	1/4" Swivel Female Face Seal, 9/16-18 UNF, Gall Resistant	(FSF-GR)
	9M	1/4" Swivel Male Face Seal, 9/16-16 UNF, Gall Resistant	(FSM-GR)
5	??	other - please specify	· · ·
		Connector Position	
	В	Center back mount	
6	U	Lower mount	
		Mounting Flange/Bracket	
_	Ζ	Without	
_	K	Panel mount with stainless steel mounting bracket (2" CBM only)	
	F	Front flange, polished stainless steel (2" CBM only)	
7	?	other - please specify	
		Switch Type	
	Z	without	
-	N	Inductive NPN (2" Case only) 830.1E	
8	Р	Inductive PNP (2" Case only) 830.1E	
	77	Electrical Connection	
9	ZZ	without Approvalo	
10	Z	Approvals without	
10	~	Certificates	
	Z	without	
F	2	certificate 2.2 EN 10204	
F	3	certificate 3.1 EN 10204	
11	A	2.2 and 3.1 certificates acc. EN 10204	
		Additional Order Details	
	Z	without	
12*	T	Additional text*	
	•		



Page 6 of 6

Specifications provided in this datasheet represent the state of engineering at the time of printing. Modifications may take place and the specified materials may change without prior notice

WIKA Datasheet 230.15 · 4/2019



WIKA Instrument, LP

1000 Wiegand Boulevard Lawrenceville, GA 30043-5868 Tel: 888-WIKA-USA • 770-513-8200 Fax: 678-739-2569 E-Mail: UHP@wika.com www.wika.com/UHP